Board of Education Newtown, Connecticut

Minutes of the Board of Education meeting on January 6, 2015 in the council chambers, 3 Primrose Street.

K. Alexander, Chair
L. Roche, Vice Chair
K. Hamilton, Secretary
D. Leidlein
J. Vouros
J. Erardi
L. Gejda
Staff
12 Public
J. Vouros
2 Press

D. Freedman

M. Ku

Mr. Alexander called the meeting to order at 7:32 p.m.

<u>Item 1 – Pledge of Allegiance</u>

<u>Item 2 – Celebration of Excellence</u>

Dr. Erardi spoke about the two-year contribution by John Jay College and Tony Gentile to the security of our schools. At no compensation he offered his assistance to our security committee and training for our guards. As his contribution will be coming to a close we wanted to acknowledge all he has done for our community.

Mark Pompano said that on behalf of the security and safety committee and himself he thanked Mr. Gentile for his wisdom and guidance in putting together an outstanding security and safety plan for the children of this town.

Tom Kuroski stated how wonderful it was having someone of this caliber with us since day one. He also introduced others who helped us become more aware of how to run our schools in the safest manner and thanked him on behalf of the staff and students.

Mr. Alexander thanked him on behalf of the Board of Education for his special help in the important area of security. He presented a plaque from the district.

Mr. Gentile expressed his thanks and his only regret was meeting under these circumstances.

Item 4 – Public Participation

Julia Conlon, Old Castle Drive, thanked the Board for their work. She was disappointed that last year's budget was additionally reduced. Many education supporters cannot attend meetings but rely on Board members to do right by our children.

Item 3 – Consent Agenda

MOTION: Mrs. Roche moved that the Board of Education approve the consent agenda which includes the minutes of December 16, 2014, the high school field trip to Boston, the donations to Sandy Hook School and the correspondence report. Mr. Vouros seconded. Motion passes unanimously.

Item 5 – Reports

Chair Report: Mr. Alexander asked that all Board members receive subcommittee agendas.

Superintendent's Report: Dr. Erardi referred to his mid-year goals for the Board to review. He shared pictures of the school based health center at the middle school and mentioned the value of the grant-funded Unified Theater program which will be offered at the high school.

A community forum will be held for seniors at the Senior Center on January 28 at 2:30 p.m. Megan Milano said high school mid-term exams are next week. There is a fund raiser with the Harlem Wizards on January 15.

Rilind Abazi shared that the wrestling team is in first place standing with their next match this Wednesday at 7 p.m. There is also an art competition open to students.

Committee Reports:

Ms. Hamilton attended the Municipal Buildings Strategic Plan Advisory Committee meeting. This committee is looking at the conditions of the town buildings. Geralyn Hoerauf is leading the group. The Board of Education won't get involved until there are decisions on the town buildings.

Mrs. Leidlein asked if a consultant was being hired to look at the town and Board of Education buildings.

Ms. Hamilton said they are just looking at the town buildings with the first being the Hook and Ladder building, multi-purpose building and Town Hall South.

Mr. Alexander said the communication committee met and worked on the newsletter. Ms. Hamilton stated the finance committee met with Dr. Erardi and Mr. Bienkowski regarding the bus routes and what four tiers would cost. They would like All-Star to attend for further discussion to optimize costs. The policy committee will meet next Thursday.

Item 6 – Old Business

MOTION: Mrs. Ku moved to approve the grade 7 math, grade 7 accelerated math and grade 8 math curricula. Mrs. Roche seconded.

Mrs. Leidlein had questions regarding the math program at the last meeting and asked when Dr. Gejda would provide a presentation for the Board.

Dr. Gejda said before a presentation would be made to the full Board there would be an ongoing conversation with the Curriculum and Instruction committee who she would work with to put the presentation together.

Mrs. Leidlein requested to table this conversation until we see that presentation.

Mrs. Ku said there are legitimate issues and we need to review the curriculum. The Curriculum and Instruction committee feels these curricula are appropriate for Newtown. The questions are if students are qualified to go into the program.

Ms. Hamilton said the other concern was more the vertical alignment, the paths students take and how they get there.

Mrs. Leidlein asked if these were the only math courses offered at the middle school and what the protocol was for students to go above these courses.

Dr. Gejda said we recently offered geometry and last year algebra II. These three curricula are for most of our students and we want them in place as they address alignment. We need to look at our whole K-12 program. The passing of these curricula would not have the other concerns go away.

Mrs. Leidlein wanted to have an explanation of the math courses and the percentage of students taking each course.

Mr. Vouros said the math program allows for students to move up if they can meet the academic rigor. The Curriculum and Instruction committee is monitoring this as to how it is administered and to who, which is another thing that will continue to be discussed. It's not just math we need to look at.

Ms. Hamilton asked what the specific curricula address.

Dr. Erardi said there is clear evidence we will have students taking all three courses. He suggested that February 10 we bring to the Board the math curriculum from 4th grade through the high school.

Ms. Leidlein respectfully asked to table this until we have the full picture.

MOTION: Mrs. Leidlein moved to table the vote on the grade 7 math, grade 7 accelerated math and grade 8 math curricula until the February 10 presentation. Mr. Freedman seconded.

Dr. Gejda said we have SBAC test this spring. Part of the curriculum process is identifying assessments. Teachers will continue to work following state guidelines. The middle school is piloting some materials. Until they have a curriculum to be approved by the Board that process might be held up.

Mr. Freedman asked what the timeline was for this curriculum implementation.

Dr. Gejda said this is a forward look to next year. Teachers would be able to move forward with curriculum they worked on.

Ms. Hamilton didn't think delaying a month would cause any significant problems.

Mrs. Leidlein appreciates what the middle school teachers have done. She wants to see the big picture for the math program in the district.

MOTION: Mrs. Leidlein moved to table the vote on the grade 7 math, grade 7 accelerated math and grade 8 math curricula until the February 10 presentation. Mr. Freedman seconded.

Vote: Mrs. Ku – no

Mr. Freedman – yes

Mr. Vouros – no

Mrs. Leidlein – ves

Ms. Hamiilton – yes

Mrs. Roche - no

Mr. Alexander - no

Motion failed.

Vote on main motion: 4 ayes, 3 nays (Ms. Hamilton, Mrs. Leidlein, Mr. Freedman) Motion passes.

Mrs. Leidlein hoped that this will continue to be a discussion going forward on academic rigor in this district.

Item 7 – New Business

Item 8 – Superintendent's Overview of the Proposed 2015-2016 Budget

Dr. Erardi presented the proposed operating budget plan for 2015-2016. The budget amount is \$72,399,186 which is a 1.48% increase.

Ms. Hamilton asked about the world language program for kindergarten students.

Dr. Erardi had conversations with principals who are all in favor of this program. This will provide 30-minute classroom sessions.

Ms. Hamilton referred to the Danbury magnet school where students learn Spanish and asked if we would consider it in 6th grade for students returning.

Dr. Erardi said there is a decreasing interest in that school and we have decreased the number for the next school year. We looked to start in kindergarten as an opportunity to continue through the grade levels.

Mrs. Roche asked if we have it in kindergarten would we offer it to those students in first grade the following year.

Dr. Erardi said after a mid-year report on the program would move it to first grade for those students.

Ms. Hamilton asked about the proposed academic officer position at the high school.

Dr. Rodrigue said the assistant principals and department chairs are involved in observations. The academic officer will have a teacher leadership role also working with students, helping coach teachers in the classrooms and assist struggling students. This has a lot to do with the NEASC requirements.

Dr. Erardi supports this position to assure no students are falling through any cracks at the high school. A critical piece to the leadership team is to perform best practices for the students.

Mr. Vouros said that last year the Board of Finance suggested technology be put on a five year plan and asked if that was in this budget.

Dr. Erardi said there was a discussion on the cycle. This budget shows us moving forward with hardware replacement which is being addressed by the technology committee.

Item 9 – Elementary Schools Budgets

Ms. Gasparine stated she was comfortable this year and their work with Dr. Erardi was a team effort.

Dr. Erardi said that Head O'Meadow would have an additional section for 4th grade.

Ms. Gasparine asked to consider moving the preschool class and its office so she could use those rooms next year.

Mr. Freedman asked for feedback on transportation.

Ms. Gasparine said it ran smoothly this year and she appreciated working with

Mr. Colangelo who is a great communicator. All principals agreed.

Ms. Hamilton asked if the schedules were the same in each elementary school, to which Dr. Erardi said they were.

Ms. Hamilton asked for that information and a list of paraprofessionals and their hours in each elementary school.

Mr. Alexander liked the points of pride sections and the good things being done in the schools.

Item 10 - Reed Intermediate School

Mr. Freedman was concerned about the reduction in physical education.

Dr. Erardi said the reduction was the reflection of tightening the teacher schedules.

Mrs. Ku asked why there were more reading specialists than math specialists. Mrs. Uberti said there was more language arts support than math so last year through reallocation she increased math support by .8 and writing to full time.

Ms. Hamilton asked Mr. Bienkowski to provide an accounting of the budget similar to the budget detail line items.

<u>Item 11 – Public Participation</u>

Michele Hankin, 16 Greenleaf Farm, said that regarding budget year comparisons it is important to make the public aware of why we need what we want. Having advanced math is critical in the middle school. She supports the arts and athletics but suggested looking at all the extracurricular activities outside of athletics so there is equity in what the costs are for the students to participate.

Dr. Erardi said there is a budget increase for performing arts and regarding athletics he agrees there should be a balance.

MOTION: Mrs. Leidlein moved to adjourn. Mrs. Roche seconded. Motion passes unanimously.

Item 12 - Adjournment

The meeting adjourned at 10:28 p.m.

Respectfully submitted:
Kathryn Hamilton Secretary

NEWTOWN MIDDLE SCHOOL FIELD TRIP APPLICATION FORM

Part II.

		opy of your completed "Pr		Form" to this form,	
	B. Complete this form	n and give it to an adminis	strator for approval.		
		1/20/14 Teacher			
	Name of Trip and Loc	ation: Boston	m A Date	of Trip: 1-5/13/15.	
	Depart from School:	Co:00 (A.M.)P.I	M. Return to School:	G 20 C) A.M. (P.M.)	
	Grade(s) or Class(es)	going on trip: 7 Red	Cluster Number of Stud	ents: <u>9:3</u>	
110	Purpose of Trip (conne	ections to curriculum):	Tour of historic Boston	O (Bunker Hill)	
hid S vants					
.}	Teacher Chaperones &	Cell Phone #'s cov Parent Chaperones	inections to 7th Colonies, Rapilition	Jar - Tea Party Ler River Deck boton to Granda SS. Cerrose Um ; War, Independence	
	Paul Espoitto	203 470 3984			
	Kathy Dy-c	203 512 4485	X X		
	Cheryl LaFerriere	203 228 0048			
	Kerry McKeegan	203 521 1766			
	William Cook (majumin att) - West - Saft				
	Name & Phone # of Bu	s Company:	# (of Buses	
		Destinations Un	limited arranges	ای عدج	
	Approval	W		2 17/2/14	
	Principal		(4-1)	Date 12/2/14 Date 12/3/14	
	Assistant Principal	m m		Date _/	
	(8)) F	

Please note: Once your trip has been approved, Cheryl Arendt will enter your trip on the NMS Staff School Calendar and give you a copy of the approved form.

Please complete this form if you will be using All-Star buses for your field trip.

Once the trip has been approved, Cheryl Arendt will fax it to All-Star.



P.O. Box 548 Southington, CT 06489 (860) 621-9178 1-800-246-1546

Newtown Middle School Boston, MA Spring 2015 Proposal #4 TENTATIVE ITINERARY

DATE:

TIME:

Motorcoach arrives for boarding

6:00 am

5:45 AM

Depart Newtown Middle School

9:30 am

Boston Duck Tour

The fun begins as soon as you board your "DUCK", a W.W.II style amphibious landing vehicle. A ConDUCKtor®, will be narrating your tour. You'll cruise by all the places that make Boston the birthplace of freedom and a city of firsts, from the golden-domed State House to Bunker Hill and the TD Banknorth Garden, Boston Common and Copley Square to the Big Dig, Government Center to fashionable Newbury Street, Quincy Market to the Prudential Tower, and more. And just when you think you've seen it all, there's more. It's time for "Splashdown" as your DUCK splashes right into the Charles River for a breathtaking view of the Boston and Cambridge skylines.

11:30 pm

Lunch on own at Quincy Market

1:30 pm

The Tea Party Ship and Museum

The Boston Tea Party Ships & Museum Tour Experience features full-scale replicas, artifacts and interactive elements throughout. You and your group will have a personalized "colonial character" host that will guide you through this never-before-seen museum experience. You'll "meet" Sam Adams, you'll participate in the re-enactment of the destruction of the tea; you'll be invited to board a tall ship, you'll marvel at one of only two known surviving tea crates and you'll be inspired by the film Let It Begin Here in the Minuteman Theatre.

3:00 pm

Depart for home

6:00 PM

Approximate arrival back at Newtown Middle School

DONATIONS

		1/6/2015	To BOE for A	Approval on January 6, 20	015	
SHES						
	Pepsico Silicon Valley Community Foundation Mountain View, CA			\$75.00		Ck# 170011157
	Anonymous donor		\$	100.00		Ck# 1194786 from 1st Bank
SHES Library		Total	\$	175.00	\$ 175.00	0 -
Newtown Public Schools			\$	1967	\$ -	
Middle Gate School	lo					
		Total		\$ =	\$ -	
NPS Teachers					***************************************	=
					\$ 175.0	—: 0
					\$ 175.0	-
			29			

BOE Communications Report, 1/6/2015 Kathy Hamilton, Board of Education Secretary

From	Date	Description
John Bestor	12/21/2014	Common Core
Kinga Walsh	12/31/2014	Link in BOE Newsletter
		March 10 Budget Meeting Conflicting with RIS
Lynn Edwards	1/1/2015	Music Expo
Russel Zimmer	1/5/2015	Media Request for 1/6/2015 Board Meeting
Jennifer Atherton	1/6/2015	2015-16 Calendar Request

Administrative Report

January 6, 2015

- 1. Midyear Update Superintendent's Goals and Objectives (Attach #1)
- 2. School Based Health Center NMS
- 3. Unified Theater NHS (Attach #2)
- 4. Community Forum: "Senior Connections" Wednesday, January 28th 2:30 p.m.

Senior Center

- 5. NHS Student Representative Report:
 - a. Megan Milano

Class of 2015

b. Riland Abazi

Class of 2016





October 28, 2014

Dear Ms. Williams,

It is with pleasure that I write to confirm our support of the Newtown High School application for the Arts Education Mini-Grant opportunity. We are excited to be a part of this initiative to bring greater access to the arts and arts education to the young people of all abilities in the Newtown Public Schools.

Through this opportunity, not only will Newtown High School be able to join our Spotlight School program and bring young people with and without disabilities together this school year to create an original piece of theater but we will be able to collaborate on a curriculum which will sustain and grow our program throughout the Newtown district. In addition we are excited to work with Newtown High School to add additional arts learning experiences for both the students involved in the program and the staff of the district. Our hope is that together with Newtown High School we can facilitate increased opportunity and access to rich arts education experiences for students of all abilities.

If you should have any questions while reviewing this proposal, please do not hesitate to reach out to me at any time: 860-559-3810.

Sincerely,

Laura E McLelland Chief Executive Officer

Chief Executive Officer

Unified Theater





Newtown Public Schools

Course Assignments > Math Grade 7



Collaboration	Grade 7	Ma	them	atic	s	New	tow	n Mi	ddle	Sch	ool																									
	***************************************	Sep)		00	et		N	lov		ı	Dec	>		J	an		F	Fet)		Ma	ar				Apı	r			Ma	ay			Ju	n
Unit:	1	2 3	4	5	6 7	8	9	10	11 1	2 1	3 1	4 1	5 16	3 17	7 18	19	20	21	22	23	24	25	26	27	28	29	30	31	32	33	34	35	36	37	38	39 4
Addition and Subtraction with Rational Numbers	>=																																			
Multiplication and Dividing with Rational Numbers	2																																			
Two and Three Dimensional Geometry	>								_			_	_																							
Proportional Relationships	D																				I															
Algebraic Reasoning II	>																																			
Inferences about Populations																													- 1			. 10				
<u>Probability</u>																																				
	1	2 3	3 4	5	6 7	8	9	10	11 1	2 1	3 1	14 1	5 10	6 17	7 18	19	20	21	22	23	24	25	26	27	28	29	30	31	32 I: Mo	33	34	35	36	37		39



Addition and Subtraction with Rational Numbers

Collaboration Math Grade 7 Grade 7 Mathematics Newtown Middle School 2014-2015



Wednesday, November 12, 2014, 3:15PM

Unit: Addition and Subtraction with Rational Numbers (Week 1, 5 Weeks)

Enduring Understanding(s)/ Generalization(s)

- 1. There are many ways to represent a number.
- Number sense develops through experience with real-world situations.
- 3. Subtraction is an additive inverse.

Essential Question(s)

- 1. How can mathematical ideas be represented?
- 2. What happens when you add and subtract integers?
- 3. What happens when you add and subtract fractions?
- 4. What are different ways that numbers can be represented and how do they relate to each other?
- 5. How do I determine the best numerical representation for a given situation?

Guiding Questions

Factual, Conceptual, Provocative

- 1. How do you add integers
- 2. How do you subtract integers?
- 3. How do you add fractions?
- 4. How do you subtract fractions?
- 5. How are numbers used in daily life?
- 6. How can we use the number line to represent operations in real-world situations?
- 7. What are different ways you can rewrite the same number sentence?

Standard(s)

Content and CCSS

CCSS: Mathematics, CCSS: Grade 7, The Number System

7.NS.A. Apply and extend previous understandings of operations with fractions to add, subtract, multiply, and divide rational numbers.

- 7.NS.A.1. Apply and extend previous understandings of addition and subtraction to add and subtract rational numbers; represent addition and subtraction on a horizontal or vertical number line diagram.
- 7.NS.A.3. Solve real-world and mathematical problems involving the four operations with rational numbers.

Objective(s)

Bloom/ Anderson Taxonomy / DOK Language

Add and subtract rational numbers (3)

Describe opposites quantities (1)

Understand positive or negative direction (2)

Show additive inverses (1)

Interpret sums in context (2)

Understand subtraction as additive inverses (2)

Show absolute value (2)

Apply absolute value principle in context (3)

Apply properties of operations as strategies (3)

Solve with or without context (3, 4)

Apply properties of operations to calculate (3)

Convert between equivalent forms (2)

Assess reasonableness of answers (5)

Use mental computation and estimation strategies

Content/Topics

Critical content that students must KNOW

- Categorize and Define all Rational Numbers
- Compare and order Rational Numbers
- Number Line, Opposites, and Absolute Value
- Using Estimation Strategies
- Properties of Addition
- Additive Inverse

Skills

Transferable skills that students must be able to DO

- 2. Work independently and collaboratively to solve problems and accomplish goals.
- 5. Effectively apply the analysis, syntheses, and evaluative processes that enable productive problem solving.

- Mixed Numbers and Improper Fractions
- Write Fractions as Decimals
- Write Decimals as Fractions
- Adding and Subtracting Integers
- Add and Subtract Like Fractions
- Add and Subtract Unlike Fractions
- Add and Subtract Mixed Numbers
- Adding and Subtracting Positive and Negative Decimals

Vocabulary:

Integer

Negative Integer

Positive Integer

Graph

Absolute Value

Opposites

Additive Inverse

Common Denominator

Least Common Denominator

Like Fractions

Rational Numbers

Unlike Fraction

Core Learning Activities

Spreadsheet scramble

Flipping for Integers Game

VersaTiles

Inquiry Lab: Add Integers-Football Field

Inquiry Lab: Subtract Integers-Dolphin Swim

Inquiry Lab: Distance on a Number Line

Problem Solving Investigation: Look for a Pattern

Inquiry Lab: Rational Numbers on the Number Line-Graph

Inquiry Lab: Add and Subtract on the Number Line-Baseball

Problem Solving Investigation: Draw a Diagram

Resources

Professional & Student

Professional

Teacher-share

Textbook – Prentice Hall Mathematics Course 2 and 3

PLC

Students

Textbook – Prentice Hall Mathematics Course 2 and 3

Online textbook

Glencoe Math-Course 2: Volume 1

- Graphic Organizer-Integer
- Number Lines
- Graphic Organizer-Opposites
- Rate Yourself
- Reflect On Essential Question
- Quick check
- Foldable

Assessments (Titles)

Unit 1 Student Self-Reflection Form re: essential and guiding question Summative: Self Assessment

Exit Tickets

Formative: Other written

assessments

Keeping Track of the Distance Pronlem

Formative: Other written

assessments

Postcard Collection Problem Formative: Other written

Graduation Standards

Information Literacy
Problem Solving
Spoken Communication
Written Performance

Interdisciplinary Connections

- Reason abstractly and quantitatively
- 2. Use appropriate tools strategically
- 3. Attend to precision
- 4. Look for and express regularity in repeated reasoning.
- Use real-world digital and other research tools to access, evaluate and effectively apply information appropriate for authentic tasks
- 6. Analyze, evaluate and use information responsibly to create a solution and/or a product

assessments	7. Evaluate both the process and the product
Summative Unit Test Summative: Written Test	
"Trail Mix" Problem Summative: Group Project Performance Task	
The Fraction Maze" Summative: Group Project	

<< Previous Year

Last Updated: Monday, November 10, 2014, 3:56PM





Multiplication and Dividing with Rational Numbers

Collaboration Math Grade 7 Grade 7 Mathematics Newtown Middle School 2014-



Wednesday, November 12, 2014, 3:15PM

Unit: Multiplication and Dividing with Rational Numbers (Week 6, 5 Weeks)



Enduring Understanding(s)/ Generalization(s)

1. The relationships among numbers and number systems form the foundations of number sense and mathematics communication.

Essential Question(s)

- 1. How can mathematical ideas be represented?
- 2. What happens when you multiply and divide integers?
- 3. What happens when you multiply and divide fractions?
- Why are different representations of the same number needed to solve different types of problems?
- 5. Why is there a specific order to the procedures used in operations?
- 6. How do the mathematical operations relate to one another?
- 7. How do I know which computational method to use?

Guiding Questions

Factual, Conceptual, Provocative

- 1. How do you multiply integers?
- 2. How do you divide integers?
- 3. How do you multiply fractions?
- 4. How do you divide fractions?
- 5. How do I apply the properties of multiplication to fractions?
- 6. How can we assess the reasonableness of answers using mental computation and estimation strategies?
- 7. Why do we need to apply rules in mathematics?
- 8. What are different ways you can rewrite the same number sentence?

Standard(s)

Content and CCSS

CCSS: Mathematics, CCSS: Grade 7, The Number

7.NS.A. Apply and extend previous understandings of operations with fractions to add, subtract, multiply, and divide rational numbers.

- 7.NS.A.2. Apply and extend previous understandings of multiplication and division and of fractions to multiply and divide rational numbers.
- 7.NS.A.3. Solve real-world and mathematical problems involving the four operations with rational numbers.

CCSS: Mathematics, CCSS: Grade 7, Expressions & Equations

7.EE.A. Use properties of operations to generate equivalent expressions.

7.EE.A.2. Understand that rewriting an expression in different forms in a problem context can shed light on the problem and how the quantities in it are related.

7.EE.B. Solve real-life and mathematical problems using

Objective(s)

Bloom/ Anderson Taxonomy / DOK Language

Multiply and divide rational numbers (3)

Understand/develop rules for multiplying signed numbers (2) Understand every quotient of integers with non-zero divisor is a rational number (2)

Interpret products and quotients in context (6)

Apply properties of operations as strategies (3)

Solve multi-step problems in context (2)

Apply properties of operations to calculate (4)

Convert between equivalent forms of rational numbers (3) Understand the relationship between equivalent forms of

expression (2)

Assess reasonableness of answers (5)

Use mental computation and estimation strategies

numerical and algebraic expressions and equations.

 7.EE.B.3. Solve multi-step real-life and mathematical problems posed with positive and negative rational numbers in any form (whole numbers, fractions, and decimals), using tools strategically. Apply properties of operations to calculate with numbers in any form; convert between forms as appropriate; and assess the reasonableness of answers using mental computation and estimation strategies.

Content/Topics

Critical content that students must KNOW

- Use Estimation Strategies
- Properties of Multiplication
- Multiplicative Inverse
- Distributive Property
- Multiply and Divide Integers with Different Signs
- Multiply and Divide Integers with the Same Sign
- Convert Fractions and Decimals
- Multiply and Divide Positive and Negative Decimals
- Multiply and Divide Positive and Negative Fractions
- Multiply and Divide Positive and Negative Mixed Numbers
- Convert between systems
- Orders of Operation and Exponents

Vocabulary:

Multiplicative Property of Zero

Distributive Property

Multiplicative Identity

Repeating Decimal

Terminating Decimal

Bar Notation

Skills

Transferable skills that students must be able to DO

- 2. Work independently and collaboratively to solve problems and accomplish goals.
- 5. Effectively apply the analysis, syntheses, and evaluative processes that enable productive problem solving.

Core Learning Activities

Integer Contig

Decimal Contig

Hot Number

VersaTiles

Inquiry Lab: Multiply Integers

Inquiry Lab: Use Properties to Multiply-Scientific Properties

Resources

Professional & Student

Professional

Teacher-share

Textbook – Prentice Hall Mathematics Course 2 and 3

PLC

Students

Textbook - Prentice Hall Mathematics Course 2 and 3

Online textbook

Glencoe Math-Course 2: Volume 1

- Graphic Organizer-Multiply/Divide Integers
- Number Lines
- Graphic Organizer-Fraction Rules
- Rate Yourself
- Reflect On Essential Question
- Quick check
- Foldable

Assessments (Titles)

Unit 2 Student Self-Reflection Form

Graduation Standards

Information Literacy

Interdisciplinary Connections

re: essential and guiding questions Summative: Self Assessment	Problem Solving Spoken Communication Written Performance	1.	Reason abstractly and
Unit 2 Exit Tickets Formative: Other written assessments		2. 3.	quantitatively Use appropriate tools strategically Attend to precision
Common Unit Test Summative: Written Test			Look for and express regularity in repeated reasoning.
"The Decimal Maze" Performance Task			research tools to access, evaluate and effectively apply information appropriate for
Summative: Group Project			authentic tasks
"Kneading Bread" Performance Task Summative: Group Project		6.	Analyze, evaluate and use information responsibly to create a solution and/or a product
		7.	Evaluate both the process and the product

<< Previous Year

Last Updated: Monday, November 10, 2014, 3:56PM





Two and Three Dimensional Geometry

Collaboration Math Grade 7 Grade 7 Mathematics Newtown Middle School 2014-2015



Wednesday, November 12, 2014, 3:16PM

Unit: Two and Three Dimensional Geometry (Week 11, 7 Weeks)

Enduring Understanding(s)/ Generalization(s)

- 1. Geometry and spatial sense offer ways to visualize, to interpret, and to reflect on our physical environment.
- 2. Objects can be described and compared using their geometric properties.

Essential Question(s)

- 1. How can you use different measurements to solve real-life problems?
- 2. How does geometry help us describe real-world objects?
- 3. How do measurements help you describe real-world objects?
- 4. How are geometric properties used to solve problems in everyday life?
- 5. How can plane and solid shapes be described?
- 6. How do we describe, sort, and classify figures and solids?

Guiding Questions

Factual, Conceptual, Provocative

- 1. How do polygons help us describe real-world objects?
- 2. How do polyhedrons help us describe real-world objects?
- 3. How do you use circumference to measure realworld objects?
- 4. How do you use area to measure real-world objects?
- 5. How do you use volume to measure real-world objects?
- 6. How do you use surface area to measure real-world objects?
- 7. How can I solve real-life and mathematical problems involving angle measure, area, surface area, and volume?
- 8. How can I draw, construct, and describe geometrical figures and describe the relationships between them?
- 9. How are geometric figures constructed?
- 10. How do three-dimensional objects relate to its twodimensional counterpart?
- 11. What is the relationship between area and circumference of a circle?

Standard(s)

Content and CCSS

CCSS: Mathematics, CCSS: Grade 7, Geometry 7.G.A. Draw construct, and describe geometrical figures and describe the relationships between them.

- 7.G.A.2. Draw (freehand, with ruler and protractor, and with technology) geometric shapes with given conditions. Focus on constructing triangles from three measures of angles or sides, noticing when the conditions determine a unique triangle, more than one triangle, or no triangle.
- 7.G.A.3. Describe the two-dimensional figures that result from slicing three-dimensional figures, as in plane sections of right rectangular prisms and right

Objective(s)

Bloom/ Anderson Taxonomy / DOK Language

- Know and Develop formulas 2,3
- Solve problems using formulas 3
- Give and Derive informally the relationship between circumference and area of a circle - 4
- Solve with and without context
- Draw and Construct geometric shapes with given conditions - 3
- Use rulers, protractors, technology 3
- Describe two-dimensional figures that result from plane sections of three-dimensional figures - 2
- Write and Solve problems using equations to find an

rectangular pyramids.

7.G.B. Solve real-life and mathematical problems involving angle measure, area, surface area, and volume.

- 7.G.B.4. Know the formulas for the area and circumference of a circle and use them to solve problems; give an informal derivation of the relationship between the circumference and area of a circle.
- 7.G.B.5. Use facts about supplementary, complementary, vertical, and adjacent angles in a multi-step problem to write and solve simple equations for an unknown angle in a figure.
- 7.G.B.6. Solve real-world and mathematical problems involving area, volume and surface area of two- and three-dimensional objects composed of triangles, quadrilaterals, polygons, cubes, and right prisms.

unknown angle in a figure - 4,5

Content/Topics

Critical content that students must KNOW

- Classify Angles
- Name and Identify Angles
- Find a Missing Measure
- Pairs of Angles Complementary and Supplementary
- Classify Triangles
- Angles of a Triangle (180°)
- Use a Scale Drawing or a Scale Model
- Find a Scale Factor
- Draw Three-Dimensional Figures
- Identify Cross Sections
- Identify Three-Dimensional Figures
- · Radius and Diameter of a Circle
- Find Circumference and Area of a Circle
- Approximate Circumference and Area of a Circle
- Area of Composite Figures
- Volume of Right Prisms
- Volume and Height of Pyramids
- Surface Area and Nets of Prisms
- Surface Area and Nets of Pyramids
- Volume and Surface Area of Composite Figures

Vocabulary:

Acute Angle Acute Triangle

Adjacent Angles

Base

Center

Circle

Circumference

Complementary Angles

Composite Figure

Cone

Congruent

Congruent Segments

Skills

Transferable skills that students must be able to DO

- 2. Work independently and collaboratively to solve problems and accomplish goals.
- 5. Effectively apply the analysis, syntheses, and evaluative processes that enable productive problem solving.

Coplanar Cross Section Cylinder Diagonal Diameter Edge Equilateral Triangle Face Isosceles Triangle Lateral Face Lateral Surface Area Obtuse Angle Obtuse Triangle

Ρi Plane Polyhedron Prism Pyramid Radius

Regular Pyramid Right Angle Right Triangle

Scale

Scale Drawing Scale Factor Scale Model Scalene Triangle Semicircle Slant Height Straight Angle

Supplementary Angles Surface Area

Triangle Vertex

Vertical Angles

Volume

Core Learning Activities

'Fence for Fido" 'Circle Activity" 'Rectangle Problem"

'Play Dough Cross Sections"

VersaTiles

Inquiry Lab: Create Triangles Inquiry Lab: Draw Triangles

Problem Solving Investigation: Make a Model

Inquiry Lab: Investigate Online Maps and Scale Drawings

Inquiry Lab: Scale Drawings Inquiry Lab: Circumference Inquiry Lab: Area of Circles

Problem Solving Investigation: Solve a Simpler Problem

Inquiry Lab: Volume of Pyramids

Inquiry Lab: Nets of Three-Dimensional Figures

Inquiry Lab: Relate Surface Area and Volume Inquiry Lab:

Composite Figures

Assessments (Titles)

Unit 3 Student Self-Reflection Form Spoken Communication

Graduation Standards

Information Literacy Problem Solving

Resources

Professional & Student

Professional Teacher-share

Textbook – Prentice Hall Mathematics Course 2 and 3

PLC Students

Textbook - Prentice Hall Mathematics Course 2 and 3

Online textbook

Glencoe Math-Course 2: Volume 2

Model Sheets **Formulas**

Graphic Organizers

Rate Yourself

Reflect On Essential Question

Quick check

Foldable

Interdisciplinary Connections

1. Reason abstractly and quantitatively

re: essential and guiding questions Summative: Other written

assessments	Written Performance	Use appropriate tools strategies!!
Exit Tickets for Unit 3		strategically 3. Attend to precision
Formative: Other written assessments		Look for and express regularity in repeated reasoning.
		5. Use real-world digital and other
Design Your Own Park Performance Task		research tools to access, evaluate and effectively apply
Summative: Group Project		information appropriate for authentic tasks
Unit 3 test	==	6. Analyze, evaluate and use
Summative: Written Test		information responsibly to create a solution and/or a product
		7. Evaluate both the process and the product

<< Previous Year

Last Updated: Monday, November 10, 2014, 3:58PM





Proportional Relationships





Wednesday, November 12, 2014, 3:17PM

Unit: Proportional Relationships (Week 18, 6 Weeks)



Enduring Understanding(s)/ Generalization(s)

Mathematics can be used to describe change and model real world situations.

Essential Question(s)

- 1. How can you use mathematics to describe change, and model real world situations?
- 2. How can you show that two objects are proportional?
- 3. How can percent help you understand situations involving money?

Guiding Questions

Factual, Conceptual, Provocative

- 1. How can you solve a proportion?
- 2. How can you show that two objects are proportional with a table?
- 3. How can you show that two objects are proportional with a graph?
- 4. How can you show that two objects are proportional with an equation?
- 5. How is rate a measure of one quantity per unit of another quantity?
- 6. Give an example of a real-world situation in which you would find the percent of a number.
- 7. Explain how two amounts of change can be the same but the percents of change can be different.

Standard(s)

Content and CCSS

CCSS: Mathematics, CCSS: Grade 7, Ratios & Proportional Relationships

7.RP.A. Analyze proportional relationships and use them to solve real-world and mathematical problems.

- 7.RP.A.1. Compute unit rates associated with ratios of fractions, including ratios of lengths, areas and other quantities measured in like or different units.
- 7.RP.A.2. Recognize and represent proportional relationships between quantities.
- 7.RP.A.2a. Decide whether two quantities are in a proportional relationship, e.g., by testing for equivalent ratios in a table or graphing on a coordinate plane and observing whether the graph is a straight line through the origin.
- 7.RP.A.2b. Identify the constant of proportionality (unit rate) in tables, graphs, equations, diagrams, and verbal descriptions of proportional relationships.
- 7.RP.A.2c. Represent proportional relationships by equations.
- 7.RP.A.2d. Explain what a point (x, y) on the graph of a proportional relationship means in terms of the situation, with special attention to the points (0, 0) and (1, r) where r is the unit rate.

Objective(s)

Bloom/ Anderson Taxonomy / DOK Language

- Recognize proportional relationships 1.2
- Represent proportional relationships in a variety of ways - 3
- Decide proportional relationship 5
- Test equivalent ratios 5
- Observe graph 1
- Identify constant of proportionality 4
- Explain point (x,y) 2
- Solve multi-step problems 4,5
- Compute unit rates 3
- Compute actual lengths/areas from scale drawings -
- Reproduce a scale drawing at a different scale 2 (covered in unit 3)

 7.RP.A.3. Use proportional relationships to solve multistep ratio and percent problems.

CCSS: Mathematics, CCSS: Grade 7, Geometry

7.G.A. Draw construct, and describe geometrical figures and describe the relationships between them.

 7.G.A.1. Solve problems involving scale drawings of geometric figures, including computing actual lengths and areas from a scale drawing and reproducing a scale drawing at a different scale.

Content/Topics

Critical content that students must KNOW

- Use bar diagram to understand ratios
- Find unit rate
- Simplify a complex fraction and find the unit rate
- Convert unit rates using dimensional analysis
- Identify proportional and non-proportional relationships using a table
- Graph proportional and non-proportional relationships
- Identify proportional and non-proportional relationships using a graph
- Write proportion problems
- Solve proportion problems
- Use unit rate
- Find constant rate of change (unit rate) using a table
- Find constant rate of change (unit rate) using a graph
- Find constant rate of change (unit rate) using an equation
- Find constant rate of change (unit rate) using diagrams
- Find constant rate of change (unit rate) using verbal descriptions
- Understand and find slope as vertical change/horizontal change and rise/run
- Determine direct variation
- Use bar diagrams to represent fractions and percents
- Find the percent of a number
- Use percents greater than 100 and percents less than 1
- Estimate the percent of a number
- Use the percent proportion (part/whole) to find: part, whole, percent
- Use the percent equation to find: part, whole, percent
- Determine Reasonable Answers
- Find percent change and percent error using an equation
- Find Sales Tax and Total Cost
- Find tips and Markups
- Find Sale Price and Original Cost
- Find simple interest using an equation for savings,

Skills

Transferable skills that students must be able to DO

- 2. Work independently and collaboratively to solve problems and accomplish goals.
- 5. Effectively apply the analysis, syntheses, and evaluative processes that enable productive problem solving.

loans and credit cards

- Technology: Compound interest-spreadsheet
- Scale Drawings (covered in Unit 3)

Vocabulary

Complex fraction

Constant of proportionality

Constant rate of change

Constant of variation

Coordinate plane

Cross products

Dimensional analysis

Direct variation

Discount

Equivalent ratios

Gratuity

Markup

Markdown

Non-proportional

Percent Equation

Percent Error

Percent of change

Percent of decrease

Percent of increase

Percent proportion

Principle

Proportion

Proportional

Ordered Pair

Origin

Quadrant

Rate

Rate of Change

Sales Tax

Selling Price

Simple Interest

Slope

Tip

Unit Rate

x-axis

x-coordinate

y-axis

y-coordinate

Core Learning Activities

- VersaTiles
- Inquiry Lab: Unit Rates
- Problem Solving Investigation: The Four Step Plan
- Inquiry Lab: Proportional and Non Proportional Relationships
- Inquiry Lab: Rate of Change
- Inquiry Lab: Percent Diagrams
- Inquiry Lab: Find Percents
- Problem-Solving Investigation: Determine Reasonable Answers
- Inquiry Lab: Rate of Change
- Inquiry Lab: Compound Interest

Resources

Professional & Student

Professional

Teacher-share

Textbook – Prentice Hall Mathematics Course 2 and 3

PLC

Students

Textbook – Prentice Hall Mathematics Course 2 and 3 Online textbook

Glencoe Math-Course 2: Volume 1

- Review: Function using input->rule->output
- Foldable- key concept: table, graph, equation
- Foldable- key concept: percent equation and proportion
- Study skill: Draw a picture
- graph paper
- Graphic Organizer-slope
- Graphic Organizer-compare and contrast tax and discount

14

Rate Yourself
Reflect On Essential Question
Quick check
Foldable

Assessments (Titles)

Become a travel expert performance task

Summative: Group Project

Unit 4 Student Self-Reflection Form re: essential and guiding questions Summative: Other written assessments

Exit Tickets available on teachershare

Formative: Other written assessments

assessments

Unit 4 Assessment Summative: Written Test

Graduation Standards

Information Literacy
Problem Solving
Spoken Communication
Written Performance

Interdisciplinary Connections

- Reason abstractly and quantitatively
- 2. Use appropriate tools strategically
- 3. Attend to precision
- 4. Look for and express regularity in repeated reasoning.
- Use real-world digital and other research tools to access, evaluate and effectively apply information appropriate for authentic tasks
- 6. Analyze, evaluate and use information responsibly to create a solution and/or a product
- 7. Evaluate both the process and the product

<< Previous Year

Last Updated: Monday, November 10, 2014, 4:03PM





Algebraic Reasoning II

Collaboration Math Grade 7 Grade 7 Mathematics Newtown Middle School 2014-



Wednesday, November 12, 2014, 3:18PM

Unit: Algebraic Reasoning II (Week 24, 7 Weeks)

Enduring Understanding(s)/ Generalization(s)

- 1. Rewriting an expression in different forms can show how the quantities in a problem are related.
- 2. Mathematical expressions represent relationships.

Essential Question(s)

- 1. How can you communicate mathematical ideas effectively?
- 2. How can you use numbers and symbols to represent mathematical ideas?
- 3. What does it mean to say that two quantities are equal?
- 4. How can relationships be expressed symbolically?
- 5. What strategies can be used to solve for unknowns?
- 6. How can we express real-world situations mathematically?
- 7. Where in the real world would I find patterns?
- 8. When are algebraic and numeric expressions used?
- 9. Why do we use variables?

Guiding Questions

Factual, Conceptual, Provocative

- 1. When do you use a variable?
- 2. How do you know which operation symbol to use?
- 3. When do you use an equal sign?
- 4. When do you use an inequality symbol?
- 5. How can we use variables to represent unknowns in real-world situations?
- 6. How can we use properties of operations to solve two-step equations and inequalities?

Standard(s)

Content and CCSS

CCSS: Mathematics, CCSS: Grade 7, Expressions & Equations

7.EE.A. Use properties of operations to generate equivalent expressions.

- 7.EE.A.1. Apply properties of operations as strategies to add, subtract, factor, and expand linear expressions with rational coefficients.
- 7.EE.A.2. Understand that rewriting an expression in different forms in a problem context can shed light on the problem and how the quantities in it are related.

7.EE.B. Solve real-life and mathematical problems using numerical and algebraic expressions and equations.

 7.EE.B.4. Use variables to represent quantities in a real-world or mathematical problem, and construct simple equations and inequalities to solve problems by reasoning about the quantities.

Objective(s)

Bloom/ Anderson Taxonomy / DOK Language

- Use variables (3)
- Construct simple equations and inequalities (3)
- Solve problems in context (4, 5)
- Simple equations
- Simple inequalities
- Reason about quantities (4)
- Compare solutions (2)
- Graph inequality (3)
- Interpret inequality (2)
- Apply properties of operations (3)
- Factor linear expressions with rational coefficients
 (4)
- Expand Linear expressions with rational coefficients
 (3)
- Write an expression in different forms (3)
- Understand how rewriting an expression in different forms can show how the quantities in a problem are related (2)

Content/Topics

Skills

Critical content that students must KNOW

- Write Algebraic Expressions
- Evaluate Algebraic Expressions
- Describe and Extend Sequences
- Properties of Operations
- Use the Distributive Property
- Identify Parts of an Expression
- Simplify Algebraic Expressions
- Add Linear Expressions
- Subtract Linear Expressions
- Use Additive Inverse to Subtract
- Factor Linear Expressions
- Find the GCF of Monomials
- Solve One-Step Equations
- Properties of Equality
- Solve Equations with Rational Coefficients
- Solve Two-Step Equations
- Solving One and Two-Step Inequalities
- Properties of Inequality
- Graph Solution to Inequality

Vocabulary:

Addition Property of Equality

Addition Property of Inequality

Additive Identity Property

Algebra

Algebraic Expression

Arithmetic Sequence

Associative Property

Coefficient

Commutative Property

Constant

Counterexample

Define a Variable

Distributive Property

Division Property of Equality

Division Property of Inequality

Equation

Equivalent Expressions

Equivalent Equations

Factor

Factored Form

Like Terms

Linear Expression

Monomial

Multiplicative Identity Property

Multiplicative Property of Equality

Multiplicative Property of Inequality

Multiplicative Property of Zero

Property

Sequence

Simplest Form

Solution

Subtraction Property of Equality

Subtraction Property of Inequality

Term

Two-Step Equation

Two-Step Inequality

Variable

Transferable skills that students must be able to DO

 2. Work independently and collaboratively to solve problems and accomplish goals.

 5. Effectively apply the analysis, syntheses, and evaluative processes that enable productive problem solving.

Core Learning Activities

Inquiry Lab: Sequences

Problem-Solving Investigation: Make a Table

Inquiry Lab: Factor Linear Expressions

Inquiry Lab: Solve One-Step Addition and Subtraction

Problems

Inquiry Lab: Multiplication Equations with Bar Diagrams

Inquiry Lab: Solve Equations with Rational Coefficients

Inquiry Lab: Solve Two-Step Equations Inquiry Lab: More Two-Step Equations

Problem-Solving Investigation: Work Backward

Inquiry Lab: Solve Inequalities

"Expressions Activity"
"Food Expressions Activity"

VersaTiles Algebra Tiles

Resources

Professional & Student

Professional Teacher-share

Textbook - Prentice Hall Mathematics Course 2 and 3

PLC Students

Textbook – Prentice Hall Mathematics Course 2 and 3

Online textbook

Glencoe Math-Course 2: Volume 2

Study Skill: Reading Math (key words)
Foldable- Linear Expressions

Foldable- Solve Two-Step Equations

Box sheets

Graphic Organizer-Properties

Rate Yourself

Reflect On Essential Question

- Quick check

Foldable

Assessments (Titles)

Unit 5 Student Self-Reflection Form re: essential and guiding questions Summative: Other written assessments

Exit Tickets available on teachershare

Formative: Other written assessments

"School Dance DJ" performance

Summative: Group Project

Unit 5 Assessment Summative: Written Test

Graduation Standards

Information Literacy
Problem Solving
Spoken Communication
Written Performance

Interdisciplinary Connections

- Reason abstractly and quantitatively
- Use appropriate tools strategically
- 3. Attend to precision
- 4. Look for and express regularity in repeated reasoning.
- Use real-world digital and other research tools to access, evaluate and effectively apply information appropriate for authentic tasks
- 6. Analyze, evaluate and use information responsibly to create a solution and/or a product
- 7. Evaluate both the process and the product

<< Previous Year

Last Updated: Monday, November 10, 2014, 4:04PM





Inferences about Populations

Collaboration Math Grade 7 Grade 7 Mathematics Newtown Middle School 2014-



Wednesday, November 12, 2014, 3:19PM

Unit: Inferences about Populations (Week 31, 5 Weeks)

Enduring Understanding(s)/ Generalization(s)

- 1. Understand that statistics can be used to gain information about a population by examining a sample of the population; generalizations about a population from a sample are valid only if the sample is representative of that population.
- 2. Understand that random sampling tends to produce representative samples and support valid inferences.
- 3. The way data is collected, organized and displayed influences interpretation

Essential Question(s)

- 1. How do I interpret data for a specific population and draw conclusions?
- 2. What inferences can I make from sample data?
- 3. How do you know which type of graph to use when displaying data?

Guiding Questions

Factual, Conceptual, Provocative

- 1. When is a bar graph used to display data?
- 2. When is a line graph used to display data?
- 3. When is a double dot plot used to display data?
- 4. When is a double box plot used to display data?
- 5. What is the benefit of looking at only a sample of the population?
- 6. When is a sample valid?
- 7. Why is random sampling effective?

Standard(s)

Content and CCSS

CCSS: Mathematics, CCSS: Grade 7, Statistics & Probability

7.SP.A. Use random sampling to draw inferences about a population.

- 7.SP.A.1. Understand that statistics can be used to gain information about a population by examining a sample of the population; generalizations about a population from a sample are valid only if the sample is representative of that population. Understand that random sampling tends to produce representative samples and support valid inferences.
- 7.SP.A.2. Use data from a random sample to draw inferences about a population with an unknown characteristic of interest. Generate multiple samples (or simulated samples) of the same size to gauge the variation in estimates or predictions.

7.SP.B. Draw informal comparative inferences about two populations.

 7.SP.B.3. Informally assess the degree of visual overlap of two numerical data distributions with similar variabilities, measuring the difference

Objective(s)

Bloom/ Anderson Taxonomy / DOK Language

- Understand and Use Statistics 2
- Examine a Sample of the Population 2.3
- Generalize information about a population 4,5
- Determine if a sample is representative/valid 3,4
- Use measures of center and measures of variability for numerical data from random samples - 4.5
- Draw informal comparative inferences
- Use data from a random sample
- Draw inferences about a population 4,5
- Generate multiple samples of the same size 3
- Gauge the variation in estimates or predictions
- Express and Calculate the difference between the centers of two numerical data distributions as a multiple of a measure of variability – mean absolute deviation - 3

between the centers by expressing it as a multiple of a measure of variability.

 7.SP.B.4. Use measures of center and measures of variability for numerical data from random samples to draw informal comparative inferences about two populations.

Content/Topics

Critical content that students must KNOW

- Make Predictions Using Ratios
- Make Predictions Using Equations
- Biased and Unbiased Samples
- Use Multiple Data Samples
- Use Sampling to Predict
- Use a Graph
- Collect Data
- Identify a Misleading Graph
- Identify Misleading Statistics
- Compare Two Populations
- Recognize Visual Overlap
- Calculate Difference in Means
- Calculate Mean Absolute Deviation
- Select an Appropriate Display

Vocabulary:

Biased Sample

Convenience Sample

Difference in Means

Double Box Plot

Double Dot Plot

Mean Absolute Deviation

Population

Sample

Simple Random Sample

Statistics

Survey

Systematic Random Sample

Unbiased Sample

Visual Overlap

Voluntary Response Sample

Skills

Transferable skills that students must be able to DO

- 2. Work independently and collaboratively to solve problems and accomplish goals.
- 5. Effectively apply the analysis, syntheses, and evaluative processes that enable productive problem solving.

Core Learning Activities

Inquiry Lab: Multiple Samples of Data

Problem-Solving Investigation: Use a Graph

Inquiry Lab: Collect Data

Inquiry Lab: Visual Overlap of Data Distributions
Market Research Performance Assessment

Resources

Professional & Student

Professional

Teacher-share

Textbook – Prentice Hall Mathematics Course 2 and 3

PLC

Students

Textbook – Prentice Hall Mathematics Course 2 and 3

Online textbook

Glencoe Math-Course 2: Volume 2

- Study Skill: Writing Math

Graph paper

- Graphic Organizer-Biased and Unbiased Samples

- Rate Yourself

Reflect On Essential Question

- Quick check

and the same of th	- Foldable	
Assessments (Titles)	Graduation Standards	Interdisciplinary Connections
Unit 6 Student Self-Reflection Form re: essential and guiding questions Summative: Other written assessments Exit Tickets available on teachershare Formative: Other written assessments Unit 6 Assessment Summative: Written Test Market Research performance task Summative: Group Project	Information Literacy Problem Solving Spoken Communication Written Performance	 Reason abstractly and quantitatively Use appropriate tools strategically Attend to precision Look for and express regularity in repeated reasoning. Use real-world digital and other research tools to access, evaluate and effectively apply information appropriate for authentic tasks Analyze, evaluate and use information responsibly to creat a solution and/or a product Evaluate both the process and the product

<< Previous Year

Last Updated: Monday, November 10, 2014, 4:37PM





Probability





Wednesday, November 12, 2014, 3:19PM

Unit: Probability (Week 36, 5 Weeks)

Enduring Understanding(s)/ Generalization(s)

- 1. Understand probability measures the likelihood of an event to occur.
- 2. Understand probability helps to analyze the risk in a situation and make informed decisions.
- 3. Understand probability is used to make inferences and predictions about a situation.

Essential Question(s)

- 1. How can you find the number of outcomes of more than one event?
- 2. How can you predict the outcome of future events?
- 3. How can you determine the likelihood of an event?
- 4. How do independent and dependent events differ?
- 5. What is the difference between theoretical and experimental probability?

Guiding Questions

Factual, Conceptual, Provocative

- 1. How can you use theoretical probability to predict the outcome of future events?
- 2. How can you use experimental probability to predict the outcome of future events?
- 3. How can you use sample space to predict the outcome of future events?
- 4. How can you use simulation to predict the outcome of future events?

Standard(s)

Content and CCSS

CCSS: Mathematics, CCSS: Grade 7, Statistics & Probability

7.SP.C. Investigate chance processes and develop, use, and evaluate probability models.

- 7.SP.C.5. Understand that the probability of a chance event is a number between 0 and 1 that expresses the likelihood of the event occurring. Larger numbers indicate greater likelihood. A probability near 0 indicates an unlikely event, a probability around 1/2 indicates an event that is neither unlikely nor likely, and a probability near 1 indicates a likely event.
- 7.SP.C.6. Approximate the probability of a chance event by collecting data on the chance process that produces it and observing its long-run relative frequency, and predict the approximate relative frequency given the probability.
- 7.SP.C.7. Develop a probability model and use it to find probabilities of events. Compare probabilities from a model to observed frequencies: if the agreement is not good, explain possible sources of the discrepancy.
- 7.SP.C.7a. Develop a uniform probability model by assigning equal probability to all outcomes, and use the model to determine probabilities of events.
- 7.SP.C.7b. Develop a probability model (which may not be uniform) by observing frequencies in data

Objective(s)

Bloom/ Anderson Taxonomy / DOK Language

- Develop and use
 - a uniform probability model 3.6
 - a probability model which may not be uniform - 3,6
- Find
 - probabilities of simple events 3
 - probability of compound events using organized lists, tables, tree diagrams and simulation - 3
 - frequencies for compound events 3
- Compare probabilities from a model to observed frequencies - 2
- Explain possible sources of the discrepancy 5
- Observe frequencies in data 1
- Understand 2
 - probability of a chance event is a number between 0 and 1
 - probability of a compound event is the fraction of outcomes in the sample space
- Predict approximate relative frequency 5

- generated from a chance process.
- 7.SP.C.8. Find probabilities of compound events using organized lists, tables, tree diagrams, and simulation.
- 7.SP.C.8a. Understand that, just as with simple events, the probability of a compound event is the fraction of outcomes in the sample space for which the compound event occurs.
- 7.SP.C.8b. Represent sample spaces for compound events using methods such as organized lists, tables and tree diagrams. For an event described in everyday language (e.g., "rolling double sixes"), identify the outcomes in the sample space which compose the event.
- 7.SP.C.8c. Design and use a simulation to generate frequencies for compound events.

Content/Topics

Critical content that students must KNOW

- Determine Probability of Simple Events
- Find and use Relative Frequency
- Experimental and Theoretical Probability
- Predict Future Events
- Determine Probability of Compound Events
- Find a Sample Space
- Find Probability
- Simulations
- Model Equally Likely Outcomes
- Model Unequally Likely Outcomes
- Fundamental Counting Principle
- Permutations
- Probability of Independent Events
- Probability of Dependent Events

Vocabulary:

Complementary Events

Compound Events

Dependent Events

Chance Events (old-Experimental Probability)

Fair

Fundamental Counting Principle

Independent Events

Outcome

Permutation

Probability

Random

Relative Frequency

Sample Space

Simple Event

Simulation

Theoretical Probability

Tree Diagram

Uniform Probability Model

Unfair

Core Learning Activities

Inquiry Lab: Relative Frequency

Skills

Transferable skills that students must be able to DO

- 2. Work independently and collaboratively to solve problems and accomplish goals.
- 5. Effectively apply the analysis, syntheses, and evaluative processes that enable productive problem solving.

Resources

Professional & Student

Problem-Solving Investigation: Act it Out Inquiry Lab: Fair and Unfair Games Inquiry Lab: Simulate Compound Events

Inquiry Lab: Independent and Dependent Events

Career in Medicine

Professional Teacher-share

Textbook - Prentice Hall Mathematics Course 2 and 3

PLC Students

Textbook - Prentice Hall Mathematics Course 2 and 3

Online textbook

Glencoe Math-Course 2: Volume 2 Graphic Organizer-Outcomes

Foldable - Probability Example/Picture

Rate Yourself

Reflect On Essential Question

Quick check

- Foldable

Assessments (Titles)

Unit 7 Student Self-Reflection Form re: essential and guiding questions Summative: Other written assessments

Exit Tickets available on teachershare Formative: Other written

assessments

Unit 7 Assessment Summative: Written Test

Graduation Standards

Information Literacy **Problem Solving** Spoken Communication Written Performance

Interdisciplinary Connections

- 1. Reason abstractly and quantitatively
- 2. Use appropriate tools strategically
- 3. Attend to precision
- 4. Look for and express regularity in repeated reasoning.
- 5. Use real-world digital and other research tools to access, evaluate and effectively apply information appropriate for authentic tasks
- 6. Analyze, evaluate and use information responsibly to create a solution and/or a product
- 7. Evaluate both the process and the product

<< Previous Year

Last Updated: Monday, November 10, 2014, 4:39PM





Newtown Public Schools

Course Assignments > Math Grade 7 Accelerated



		Sep		0	ct		Nov	•		Dec			Jai	1		Fet	b		Ma	ar			Į.	\pr				Мε	ay			Ju	n
Unit:	1	2 3	4 5	6	7 8	9 1	0 11	12	13 1	4 18	16	17	18 1	9 20	21	22	23	24	25	26	27	28	29	30	31	32	33	34	35 :	36	37 :	38 ;	39 4
Addition and																																	
Subtraction with Rational Numbers	>																																
Real Numbers	D																																
Multiplication and Dividing with Rational Numbers	2				•																												
Pythagorean Theorem																																	
Two and Three Dimensional Geometry	D										_																						
Proportiona <u>l</u> Relationships	>														ļ																		
Algebraic Reasoning II	>																I																
Congruence and Similarity	B																				Į		-	-									
Inferences about Populations	[2]																																
Volume	>																												"				
Probability	Σ																														H		



Addition and Subtraction with Rational Numbers

Collaboration Math Grade 7 Accelerated Grade 7 Mathematics Newtown Middle School 2014-2015



Wednesday, November 12, 2014, 2:48PM

Unit: Addition and Subtraction with Rational Numbers (Week 1, 3 Weeks)

Enduring Understanding(s)/ Generalization(s)

- 1. There are many ways to represent a number.
- 2. Number sense develops through experience with real-world situations.
- 3. Subtraction is an additive inverse

Essential Question(s)

- 1. How can mathematical ideas be represented?
- 2. What happens when you add and subtract integers?
- 3. What happens when you add and subtract fractions?
- 4. What are different ways that numbers can be represented and how do they relate to each other?
- 5. How do I determine the best numerical representation for a given situation?

Guiding Questions

Factual, Conceptual, Provocative

- 1. How do you add integers
- 2. How do you subtract integers?
- 3. How do you add fractions?
- 4. How do you subtract fractions?
- 5. How are numbers used in daily life?
- 6. How can we use the number line to represent operations in real-world situations?
- 7. What are different ways you can rewrite the same number sentence?

Standard(s)

Content and CCSS

CCSS: Mathematics, CCSS: Grade 7, The Number

7.NS.A. Apply and extend previous understandings of operations with fractions to add, subtract, multiply, and divide rational numbers.

- 7.NS.A.1. Apply and extend previous understandings of addition and subtraction to add and subtract rational numbers; represent addition and subtraction on a horizontal or vertical number line diagram.
- 7.NS.A.3. Solve real-world and mathematical problems involving the four operations with rational numbers.

Objective(s)

Bloom/ Anderson Taxonomy / DOK Language

Add and subtract rational numbers (3)

Describe opposites quantities (1)

Understand positive or negative direction (2)

Show additive inverses (1)

Interpret sums in context (2)

Understand subtraction as additive inverses (2)

Show absolute value (2)

Apply absolute value principle in context (3)

Apply properties of operations as strategies (3)

Solve with or without context (3, 4)

Apply properties of operations to calculate (3)

Convert between equivalent forms (2)

Assess reasonableness of answers (5)

Use mental computation and estimation strategies

Content/Topics

Critical content that students must KNOW

- Categorize and Define all Rational Numbers
- Compare and order Rational Numbers
- Number Line, Opposites, and Absolute Value
- **Using Estimation Strategies**
- Properties of Addition
- Additive Inverse

Skills

Transferable skills that students must be able to DO

- 2. Work independently and collaboratively to solve problems and accomplish goals.
- 5. Effectively apply the analysis, syntheses, and evaluative processes that enable productive problem solving.

- Mixed Numbers and Improper Fractions
- Write Fractions as Decimals
- Write Decimals as Fractions
- Adding and Subtracting Integers
- Add and Subtract Like Fractions
- Add and Subtract Unlike Fractions
- Add and Subtract Mixed Numbers
- Adding and Subtracting Positive and Negative Decimals

Vocabulary:

Integer

Negative Integer

Positive Integer

Graph

Absolute Value

Opposites

Additive Inverse

Common Denominator

Least Common Denominator

Like Fractions

Rational Numbers

Unlike Fraction

Core Learning Activities

Spreadsheet scramble

Flipping for Integers Game

VersaTiles

Inquiry Lab: Add Integers-Football Field

Inquiry Lab: Subtract Integers-Dolphin Swim

Inquiry Lab: Distance on a Number Line

Problem Solving Investigation: Look for a Pattern

Inquiry Lab: Rational Numbers on the Number Line-Graph

Inquiry Lab: Add and Subtract on the Number Line-Baseball

Problem Solving Investigation: Draw a Diagram

Resources

Professional & Student

Professional

Teacher-share

Textbook – Prentice Hall Mathematics Course 2 and 3

PLC

Students

Textbook – Prentice Hall Mathematics Course 2 and 3

Online textbook

Glencoe Math-Course 2: Volume 1

- Graphic Organizer-Integer
- Number Lines
- Graphic Organizer-Opposites
- Rate Yourself
- Reflect On Essential Question
- Quick check
- Foldable

Assessments (Titles)

Unit 1 Student Self-Reflection Form re: essential and guiding question Summative: Self Assessment

Exit Tickets

Formative: Other written

assessments

Keeping Track of the Distance

Pronlem

Formative: Other written

assessments

Postcard Collection Problem Formative: Other written

Graduation Standards

Information Literacy
Problem Solving
Spoken Communication
Written Performance

Interdisciplinary Connections

- Reason abstractly and quantitatively
- Use appropriate tools strategically
- 3. Attend to precision
- 4. Look for and express regularity in repeated reasoning.
- Use real-world digital and other research tools to access, evaluate and effectively apply information appropriate for authentic tasks
- 6. Analyze, evaluate and use information responsibly to create a solution and/or a product

assessments	7. Evaluate both the process and the product
Summative Unit Test Summative: Written Test	ale product
"Trail Mix" Problem Summative: Group Project Performance Task	
The Fraction Maze" Summative: Group Project	

Last Updated: Tuesday, November 11, 2014, 1:59PM





Real Numbers





School 2014-2015

Wednesday, November 12, 2014, 2:49PM

Unit: Real Numbers (Week 4, 5 Weeks)



Enduring Understanding(s)/ Generalization(s)

- 1. Operations create relationships among numbers.
- 2. Acknowledge the reasonableness of a quantitative outcome from using good number sense and estimation strategies.

Essential Question(s)

- 1. What is the difference between rational and irrational numbers?
- 2. What makes estimation reasonable?
- 3. Where would you find the very big and very small numbers?
- 4. How would you most efficiently use very big and very small numbers?
- 5. When is it acceptable to approximate versus being exact?

Guiding Questions

Factual, Conceptual, Provocative

- 1. This number is an example of which type of number?
- 2. Which type of number converts to a fraction or a decimal?
- 3. What is a perfect square/perfect cube?
- 4. What is a good process to find a reasonable approximation of an irrational number?
- 5. How do we apply the properties of integers to exponents?
- 6. How do we apply Scientific Notation in the Real World?

Standard(s)

Content and CCSS

CCSS: Mathematics, CCSS: Grade 8, The Number

8.NS.A. Know that there are numbers that are not rational, and approximate them by rational numbers.

- 8.NS.A.1. Understand informally that every number has a decimal expansion: the rational numbers are those with decimal expansions that terminate in 0s or eventually repeat. Know that other numbers are called irrational.
- 8.NS.A.2. Use rational approximations of irrational numbers to compare the size of irrational numbers. locate them approximately on a number line diagram, and estimate the value of expressions

CCSS: Mathematics, CCSS: Grade 8, Expressions & Equations

8 EE.A. Work with radicals and integer exponents.

- 8.EE.A.1. Know and apply the properties of integer exponents to generate equivalent numerical expressions.
- 8.EE.A.2. Use square root and cube root symbols to represent solutions to equations of the form $x^2 = p$

Objective(s)

Bloom/ Anderson Taxonomy / DOK Language

KNOW (rational and irrational numbers) - 2 UNDERSTAND (decimal expansion) -2

SHOW (decimal expansion repeats) -2

CONVERT (repeating decimal expansion to a rational number) -3

USE: integer power of 10

ESTIMATE (large or small quantities) - 3 EXPRESS (magnitude of numbers using powers of 10) - 2

rational approximations or irrational numbers

COMPARE (sizes or rational numbers) - 1 LOCATE (rational numbers approximately on the number line) - 2

ESTIMATE (value of expressions) - 2

Square root and cube root symbols

REPRESENT (solutions to equations) - 2

EVALUATE (square roots of perfect squares and cubed roots of

perfect cubes) - 1,3

Scientific Notation

REPRESENT (very large and very small numbers) - 2 CHOOSE (units of appropriate size) - 3

KNOW/APPLY (properties of integer exponents) - 3

GENERATE (equivalent numerical expressions) - 3

and $x^3 = p$, where p is a positive rational number. Evaluate square roots of small perfect squares and cube roots of small perfect cubes. Know that $\sqrt{2}$ is irrational.

- 8.EE.A.3. Use numbers expressed in the form of a single digit times a whole-number power of 10 to estimate very large or very small quantities, and to express how many times as much one is than the other.
- 8.EE.A.4. Perform operations with numbers expressed in scientific notation, including problems where both decimal and scientific notation are used. Use scientific notation and choose units of appropriate size for measurements of very large or very small quantities (e.g., use millimeters per year for seafloor spreading). Interpret scientific notation that has been generated by technology.

CALCULATE/CONVERT (numbers expressed in scientific notation/decimal form) - 4

INTERPRET (scientific notation generated by technology) -

Content/Topics

Critical content that students must KNOW

- Conversion of terminating and repeating decimals to fractions
- 2. Identify irrational numbers
- 3. Identify perfect squares/cubes
- 4. State the square/cubed root for perfect squares/cubes
- 5. Approximate square/cubed roots
- 6. Powers (x/+ rules, power to a power, fractional, zero and negative exponents)
- 7. Scientific Notation (convert and compare, products and quotients)

Skills

Transferable skills that students must be able to DO

- 2. Work independently and collaboratively to solve problems and accomplish goals.
- 5. Effectively apply the analysis, syntheses, and evaluative processes that enable productive problem solving.

Core Learning Activities

- Web Quest
- 2. TI-73 calculators
- 3. Versatiles: Real Numbers, Expressions & Equations

Resources

Professional & Student

Professional

Students: access to computers/internet

access to TI-73 calculator

Versatiles

Assessments (Titles)

Quarter 1 Test Summative: Written Test

A test of all of the material for quarter 1, given by every grade 8 math teacher.

Common Formative Assessment Formative: Written Test

One of 6 Common Formative
Assessments given during the unit to
track student growth for each standard.

Student Reflection

Summative: Written Report

Students will complete a pre and post written reflection on the topics covered

Graduation Standards

Information Literacy
Problem Solving
Spoken Communication
Written Performance

Interdisciplinary Connections

- Reason abstractly and quantitatively
- 2. Use appropriate tools strategically
- 3. Attend to precision
- 4. Look for and express regularity in repeated reasoning.
- Use real-world digital and other research tools to access, evaluate and effectively apply information appropriate for authentic tasks
- Analyze, evaluate and use information responsibly to create

in the unit. Students will evaluate their individual performance and compare it to the evaluation by the instructor.	a solution and/or a product 7. Evaluate both the process and the product
Exponent Web Quest Summative: Technology Project Students will complete a webquest on the use of exponents in the real world.	

Last Updated: Tuesday, November 11, 2014, 1:59PM





Multiplication and Dividing with Rational Numbers

Collaboration Math Grade 7 Accelerated Grade 7 Mathematics Newtown Middle

School 2014-2015

Wednesday, November 12, 2014, 2:50PM



Unit: Multiplication and Dividing with Rational Numbers (Week 9, 4 Weeks)



Enduring Understanding(s)/ Generalization(s)

 The relationships among numbers and number systems form the foundations of number sense and mathematics communication.

Essential Question(s)

- 1. How can mathematical ideas be represented?
- 2. What happens when you multiply and divide integers?
- 3. What happens when you multiply and divide fractions?
- 4. Why are different representations of the same number needed to solve different types of problems?
- 5. Why is there a specific order to the procedures used in operations?
- 6. How do the mathematical operations relate to one another?
- 7. How do I know which computational method to use?

Guiding Questions

Factual, Conceptual, Provocative

- 1. How do you multiply integers?
- 2. How do you divide integers?
- 3. How do you multiply fractions?
- 4. How do you divide fractions?
- 5. How do I apply the properties of multiplication to fractions?
- 6. How can we assess the reasonableness of answers using mental computation and estimation strategies?
- 7. Why do we need to apply rules in mathematics?
- 8. What are different ways you can rewrite the same number sentence?

Standard(s)

Content and CCSS

CCSS: Mathematics, CCSS: Grade 7, The Number System

7.NS.A. Apply and extend previous understandings of operations with fractions to add, subtract, multiply, and divide rational numbers.

- 7.NS.A.2. Apply and extend previous understandings of multiplication and division and of fractions to multiply and divide rational numbers.
- 7.NS.A.3. Solve real-world and mathematical problems involving the four operations with rational numbers.

CCSS: Mathematics, CCSS: Grade 7, Expressions & Equations

7.EE.A. Use properties of operations to generate equivalent expressions.

7.EE.A.2. Understand that rewriting an expression in different forms in a problem context can shed light on the problem and how the quantities in it are related.

7.EE.B. Solve real-life and mathematical problems using

Objective(s)

Bloom/ Anderson Taxonomy / DOK Language

Multiply and divide rational numbers (3)

Understand/develop rules for multiplying signed numbers (2) Understand every quotient of integers with non-zero divisor is a rational number (2)

Interpret products and quotients in context (6)

Apply properties of operations as strategies (3)

Solve multi-step problems in context (2)

Apply properties of operations to calculate (4)

Convert between equivalent forms of rational numbers (3) Understand the relationship between equivalent forms of

expression (2)

Assess reasonableness of answers (5)

Use mental computation and estimation strategies

numerical and algebraic expressions and equations.

 7.EE.B.3. Solve multi-step real-life and mathematical problems posed with positive and negative rational numbers in any form (whole numbers, fractions, and decimals), using tools strategically. Apply properties of operations to calculate with numbers in any form; convert between forms as appropriate; and assess the reasonableness of answers using mental computation and estimation strategies.

Content/Topics

Critical content that students must KNOW

- Use Estimation Strategies
- Properties of Multiplication
- Multiplicative Inverse
- Distributive Property
- Multiply and Divide Integers with Different Signs
- Multiply and Divide Integers with the Same Sign
- Convert Fractions and Decimals
- Multiply and Divide Positive and Negative Decimals
- Multiply and Divide Positive and Negative Fractions
- Multiply and Divide Positive and Negative Mixed Numbers
- Convert between systems
- Orders of Operation and Exponents

Vocabulary:

Multiplicative Property of Zero

Distributive Property

Multiplicative Identity

Repeating Decimal

Terminating Decimal

Bar Notation

Skills

Transferable skills that students must be able to DO

- 2. Work independently and collaboratively to solve problems and accomplish goals.
- 5. Effectively apply the analysis, syntheses, and evaluative processes that enable productive problem solving.

Core Learning Activities

Integer Contig

Decimal Contig Hot Number

VersaTiles

Inquiry Lab: Multiply Integers

Inquiry Lab: Use Properties to Multiply-Scientific Properties

Resources

Professional & Student

Professional

Teacher-share

Textbook – Prentice Hall Mathematics Course 2 and 3

PLC

Students

Textbook – Prentice Hall Mathematics Course 2 and 3

Online textbook

Glencoe Math-Course 2: Volume 1

- Graphic Organizer-Multiply/Divide Integers
- Number Lines
- Graphic Organizer-Fraction Rules
- Rate Yourself
- Reflect On Essential Question
- Quick check
- Foldable

Assessments (Titles)

Unit 2 Student Self-Reflection Form

Graduation Standards

Information Literacy

Interdisciplinary Connections

re: essential and guiding questions **Problem Solving** Summative: Self Assessment Spoken Communication 1. Reason abstractly and Written Performance quantitatively Unit 2 Exit Tickets 2. Use appropriate tools Formative: Other written strategically assessments 3. Attend to precision 4. Look for and express regularity Common Unit Test in repeated reasoning. Summative: Written Test 5. Use real-world digital and other research tools to access, "The Decimal Maze" Performance evaluate and effectively apply Task information appropriate for Summative: Group Project authentic tasks 6. Analyze, evaluate and use "Kneading Bread" Performance Task information responsibly to create Summative: Group Project a solution and/or a product 7. Evaluate both the process and the product

Last Updated: Tuesday, November 11, 2014, 1:59PM





Pythagorean Theorem

Collaboration Math Grade 7 Accelerated Grade 7 Mathematics Newtown Middle School 2014-2015



Wednesday, November 12, 2014, 2:50PM

Unit: Pythagorean Theorem (Week 13, 3 Weeks)

Enduring Understanding(s)/ Generalization(s)

- 1. Pythagorean Theorem is one of the most important relationships in all mathematics.
- 2. Applying Pythagorean Theorem helps you solve interesting problems with distance and length.

Essential Question(s)

- Where in the real-world can you apply Pythagorean Theorem
- 2. What is the meaning of Pythagorean Theorem?
- 3. How are real numbers and the Pythagorean Theorem used in every day life?
- 4. What is the relationship of Pythagorean Theorem and slope
- 5. Where does Pythagorean Theorem apply in a 3-D figure?

Guiding Questions

Factual, Conceptual, Provocative

- 1. Will the Pythagorean Theorem work for triangles that are not right triangles?
- 2. How can you use any two sides of a right triangle to find the third side?
- 3. How can you use the Pythagorean Theorem to find the length of any line segment on a coordinate plane that is not vertical or horizontal?
- 4. How can you use Pythagorean Theorem to determine the diagonal of a 3-D figure?

Standard(s)

Content and CCSS

CCSS: Mathematics, CCSS: Grade 8, Geometry 8.G.B. Understand and apply the Pythagorean Theorem.

- 8.G.B.6. Explain a proof of the Pythagorean Theorem and its converse.
- 8.G.B.7. Apply the Pythagorean Theorem to determine unknown side lengths in right triangles in real-world and mathematical problems in two and three dimensions.
- 8.G.B.8. Apply the Pythagorean Theorem to find the distance between two points in a coordinate system.

Objective(s)

Bloom/ Anderson Taxonomy / DOK Language

- 1. Explain a proof of the Pythagorean Theorem and its converse. -4
- 2. Apply the Pythagorean Theorem to determine unknown side lengths in right triangles in real-world and mathematical problems in two and three dimensions. 3
- 3. Apply the Pythagorean Theorem to find the distance between two points in a coordinate plane 3

Content/Topics

Critical content that students must KNOW

- Explain a proof of Pythagorean Theorem andits converse.
- 2. Find missing side in a right triangle (leg and Hypotenuse).
- 3. Find the distance between 2 points using Pythagorean Theorem.
- 4. Find the length of the diagonal of a 3-D Figure
- 5. Find the slant height of a cone and pyramid using

Skills

Transferable skills that students must be able to DO

- 2. Work independently and collaboratively to solve problems and accomplish goals.
- 5. Effectively apply the analysis, syntheses, and evaluative processes that enable productive problem solving.

the Pythagorean theorem.

Core Learning Activities

TI-73 calculators Pythagorean Project

VersaTiles: Algebra 1 & Expressions & Equations

Resources

Professional & Student

Professional:

Text: Prentice Hall Math Course 3
Ancillaries provided by publisher

Math Department staff generated materials

Math Department reference books

Internet resources

Students: access to computers/internet

www.phschool.com www.drmath.com www.purplemath.com www.kahnacademy.org

Text: Prentice Hall Math Course 3

Access to TI-73 calculator

VersaTiles

Assessments (Titles)

Quarterly Assessment Summative: Written Test

Students will take a grade level assessment at the end of each marking period covering all of the topics learned in class.

Spoken Communicate Written Performance Period Covering all of the topics learned in class.

Common Formative Assessments (4) Formative: Written Test

Students will take 4 common formative assessments to measure mastery of the different topics within the unit.

- 1. Find missing side of a right triangle
- 2. Distance between 2 points
- 3. Proving right triangles
- 4. Application of Pythagorean Theorem

KWL Chart

Formative: Written Report

Students will complete a KWL chart at the beginning of the unit to demonstrate pre-knowledge of the concepts being taught.

Student Reflection Summative: Written Report

Students will provide a self evaluation report analyzing their growth from preassessment to end of unit assessment. Students will compare their analysis to that of the teacher.

Graduation Standards

Information Literacy Problem Solving Spoken Communication Written Performance

Interdisciplinary Connections

- Reason abstractly and quantitatively
- 2. Use appropriate tools strategically
- 3. Attend to precision
- 4. Look for and express regularity in repeated reasoning.
- Use real-world digital and other research tools to access, evaluate and effectively apply information appropriate for authentic tasks
- Analyze, evaluate and use information responsibly to create a solution and/or a product
- 7. Evaluate both the process and the product



Two and Three Dimensional Geometry

Collaboration Math Grade 7 Accelerated Grade 7 Mathematics Newtown Middle School 2014-2015



Wednesday, November 12, 2014, 2:51PM

Unit: Two and Three Dimensional Geometry (Week 16, 4 Weeks)



Enduring Understanding(s)/ Generalization(s)

- Geometry and spatial sense offer ways to visualize, to interpret, and to reflect on our physical environment.
- 2. Objects can be described and compared using their geometric properties.

Essential Question(s)

- 1. How can you use different measurements to solve real-life problems?
- 2. How does geometry help us describe real-world objects?
- 3. How do measurements help you describe real-world objects?
- 4. How are geometric properties used to solve problems in everyday life?
- 5. How can plane and solid shapes be described?
- 6. How do we describe, sort, and classify figures and solids?

Guiding Questions

Factual, Conceptual, Provocative

- 1. How do polygons help us describe real-world objects?
- 2. How do polyhedrons help us describe real-world objects?
- 3. How do you use circumference to measure realworld objects?
- 4. How do you use area to measure real-world objects?
- 5. How do you use volume to measure real-world objects?
- 6. How do you use surface area to measure real-world objects?
- 7. How can I solve real-life and mathematical problems involving angle measure, area, surface area, and volume?
- 8. How can I draw, construct, and describe geometrical figures and describe the relationships between them?
- 9. How are geometric figures constructed?
- 10. How do three-dimensional objects relate to its twodimensional counterpart?
- 11. What is the relationship between area and circumference of a circle?

Standard(s)

Content and CCSS

CCSS: Mathematics, CCSS: Grade 7, Geometry 7.G.A. Draw construct, and describe geometrical figures and describe the relationships between them.

- 7.G.A.2. Draw (freehand, with ruler and protractor, and with technology) geometric shapes with given conditions. Focus on constructing triangles from three measures of angles or sides, noticing when the conditions determine a unique triangle, more than one triangle, or no triangle.
- 7.G.A.3. Describe the two-dimensional figures that result from slicing three-dimensional figures, as in plane sections of right rectangular prisms and right

Objective(s)

Bloom/ Anderson Taxonomy / DOK Language

- Know and Develop formulas 2,3
- Solve problems using formulas 3
- Give and Derive informally the relationship between • circumference and area of a circle - 4
- Solve with and without context
- Draw and Construct geometric shapes with given conditions - 3
- Use rulers, protractors, technology 3
- Describe two-dimensional figures that result from plane sections of three-dimensional figures - 2
- Write and Solve problems using equations to find an

rectangular pyramids.

7.G.B. Solve real-life and mathematical problems involving angle measure, area, surface area, and volume.

- 7.G.B.4. Know the formulas for the area and circumference of a circle and use them to solve problems; give an informal derivation of the relationship between the circumference and area of a circle.
- 7.G.B.5. Use facts about supplementary, complementary, vertical, and adjacent angles in a multi-step problem to write and solve simple equations for an unknown angle in a figure.
- 7.G.B.6. Solve real-world and mathematical problems involving area, volume and surface area of two- and three-dimensional objects composed of triangles, quadrilaterals, polygons, cubes, and right prisms.

unknown angle in a figure - 4.5

Content/Topics

Critical content that students must KNOW

- Classify Angles
- Name and Identify Angles
- Find a Missing Measure
- Pairs of Angles Complementary and Supplementary
- Classify Triangles
- Angles of a Triangle (180°)
- Use a Scale Drawing or a Scale Model
- Find a Scale Factor
- Draw Three-Dimensional Figures
- Identify Cross Sections
- Identify Three-Dimensional Figures
- Radius and Diameter of a Circle
- Find Circumference and Area of a Circle
- Approximate Circumference and Area of a Circle
- Area of Composite Figures
- Volume of Right Prisms
- Volume and Height of Pyramids
- Surface Area and Nets of Prisms
- Surface Area and Nets of Pyramids
- Volume and Surface Area of Composite Figures

Vocabulary:

Acute Angle Acute Triangle Adjacent Angles

Base

Center

Circle

Circumference

Complementary Angles

Composite Figure

Cone

Congruent

Congruent Segments

Skills

Transferable skills that students must be able to DO

- 2. Work independently and collaboratively to solve problems and accomplish goals.
- 5. Effectively apply the analysis, syntheses, and evaluative processes that enable productive problem solving.

Coplanar
Cross Section
Cylinder
Diagonal
Diameter
Edge
Equilateral Triangle
Face
Isosceles Triangle
Lateral Face
Lateral Surface Area
Obtuse Angle
Obtuse Triangle

Pi Plane Polyhedron Prism Pyramid Radius

Regular Pyramid Right Angle Right Triangle

Scale Scale Drawing Scale Factor

Scale Model Scalene Triangle

Semicircle
Slant Height
Straight Angle

Supplementary Angles

Surface Area Triangle Vertex

Vertical Angles

Volume

Core Learning Activities

"Fence for Fido" "Circle Activity" "Rectangle Problem"

"Play Dough Cross Sections"

VersaTiles

Inquiry Lab: Create Triangles
Inquiry Lab: Draw Triangles

Problem Solving Investigation: Make a Model

Inquiry Lab: Investigate Online Maps and Scale Drawings

Inquiry Lab: Scale Drawings Inquiry Lab: Circumference Inquiry Lab: Area of Circles

Problem Solving Investigation: Solve a Simpler Problem

Inquiry Lab: Volume of Pyramids

Inquiry Lab: Nets of Three-Dimensional Figures

Inquiry Lab: Relate Surface Area and Volume Inquiry Lab:

Composite Figures

Resources

Professional & Student

Professional Teacher-share

Textbook - Prentice Hall Mathematics Course 2 and 3

PLC Students

Students

Textbook – Prentice Hall Mathematics Course 2 and 3

Online textbook

Glencoe Math-Course 2: Volume 2

- Model Sheets

- Formulas

Graphic Organizers

- Rate Yourself

- Reflect On Essential Question

Quick check

- Foldable

Assessments (Titles)

Unit 3 Student Self-Reflection Form re: essential and guiding questions Summative: Other written

Graduation Standards

Information Literacy
Problem Solving
Spoken Communication

Interdisciplinary Connections

 Reason abstractly and quantitatively

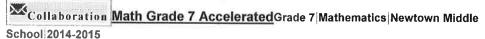
assessments	Written Performance	Use appropriate tools strategically
Exit Tickets for Unit 3		3. Attend to precision
Formative: Other written assessments		Look for and express regularity in repeated reasoning.
7 (200) (2) (2) (2) (3) (4) (4) (4) (4) (4) (4) (4) (4) (4) (4		5. Use real-world digital and other
Design Your Own Park Performance		research tools to access,
Task		evaluate and effectively apply
Summative: Group Project		information appropriate for authentic tasks
Unit 3 test		6. Analyze, evaluate and use
Summative: Written Test		information responsibly to create a solution and/or a product
		7. Evaluate both the process and the product

Last Updated: Tuesday, November 11, 2014, 1:59PM





Proportional Relationships





Wednesday, November 12, 2014, 2:52PM

Unit: Proportional Relationships (Week 20, 4 Weeks)

Enduring Understanding(s)/ Generalization(s)

1. Mathematics can be used to describe change and model real world situations.

Essential Question(s)

- 1. How can you use mathematics to describe change, and model real world situations?
- 2. How can you show that two objects are proportional?
- 3. How can percent help you understand situations involving money?

Guiding Questions

Factual, Conceptual, Provocative

- 1. How can you solve a proportion?
- 2. How can you show that two objects are proportional with a table?
- 3. How can you show that two objects are proportional with a graph?
- 4. How can you show that two objects are proportional with an equation?
- 5. How is rate a measure of one quantity per unit of another quantity?
- 6. Give an example of a real-world situation in which you would find the percent of a number.
- 7. Explain how two amounts of change can be the same but the percents of change can be different.

Standard(s)

Content and CCSS

CCSS: Mathematics, CCSS: Grade 7, Ratios & Proportional Relationships

7.RP.A. Analyze proportional relationships and use them to solve real-world and mathematical problems.

- 7.RP.A.1. Compute unit rates associated with ratios of fractions, including ratios of lengths, areas and other quantities measured in like or different units.
- 7.RP.A.2. Recognize and represent proportional relationships between quantities.
- 7.RP.A.2a. Decide whether two quantities are in a proportional relationship, e.g., by testing for equivalent ratios in a table or graphing on a coordinate plane and observing whether the graph is a straight line through the origin.
- 7.RP.A.2b. Identify the constant of proportionality (unit rate) in tables, graphs, equations, diagrams, and verbal descriptions of proportional relationships.
- 7.RP.A.2c. Represent proportional relationships by equations.
- 7.RP.A.2d. Explain what a point (x, y) on the graph of a proportional relationship means in terms of the situation, with special attention to the points (0, 0) and (1, r) where r is the unit rate.

Objective(s)

Bloom/ Anderson Taxonomy / DOK Language

- Recognize proportional relationships 1.2
- Represent proportional relationships in a variety of ways - 3
- Decide proportional relationship 5
- Test equivalent ratios 5
- Observe graph 1
- Identify constant of proportionality 4
- Explain point (x,y) 2
- Solve multi-step problems 4,5
- Compute unit rates 3
- Compute actual lengths/areas from scale drawings 3
- Reproduce a scale drawing at a different scale 2 (covered in unit 3)

 7.RP.A.3. Use proportional relationships to solve multistep ratio and percent problems.

CCSS: Mathematics, CCSS: Grade 7, Geometry 7.G.A. Draw construct, and describe geometrical figures and describe the relationships between them.

 7.G.A.1. Solve problems involving scale drawings of geometric figures, including computing actual lengths and areas from a scale drawing and reproducing a scale drawing at a different scale.

Content/Topics

Critical content that students must KNOW

- Use bar diagram to understand ratios
- Find unit rate
- Simplify a complex fraction and find the unit rate
- Convert unit rates using dimensional analysis
- Identify proportional and non-proportional relationships using a table
- Graph proportional and non-proportional relationships
- Identify proportional and non-proportional relationships using a graph
- Write proportion problems
- Solve proportion problems
- Use unit rate
- Find constant rate of change (unit rate) using a table
- Find constant rate of change (unit rate) using a graph
- Find constant rate of change (unit rate) using an equation
- Find constant rate of change (unit rate) using diagrams
- Find constant rate of change (unit rate) using verbal descriptions
- Understand and find slope as vertical change/horizontal change and rise/run
- Determine direct variation
- Use bar diagrams to represent fractions and percents
- Find the percent of a number
- Use percents greater than 100 and percents less than 1
- Estimate the percent of a number
- Use the percent proportion (part/whole) to find: part, whole, percent
- Use the percent equation to find: part, whole, percent
- Determine Reasonable Answers
- Find percent change and percent error using an equation
- Find Sales Tax and Total Cost
- Find tips and Markups
- Find Sale Price and Original Cost
- Find simple interest using an equation for savings,

Skills

Transferable skills that students must be able to DO

- 2. Work independently and collaboratively to solve problems and accomplish goals.
- 5. Effectively apply the analysis, syntheses, and evaluative processes that enable productive problem solving.

loans and credit cards

- Technology: Compound interest-spreadsheet
- Scale Drawings (covered in Unit 3)

Vocabulary

Complex fraction

Constant of proportionality

Constant rate of change

Constant of variation

Coordinate plane

Cross products

Dimensional analysis

Direct variation

Discount

Equivalent ratios

Gratuity

Markup

Markdown

Non-proportional

Percent Equation

Percent Error

Percent of change

Percent of decrease

Percent of increase

Percent proportion

Principle Proportion

Proportional

Ordered Pair

Origin

Quadrant

Rate

Rate of Change

Sales Tax

Selling Price

Simple Interest

Slope

Tip

Unit Rate

x-axis

x-coordinate

y-axis

y-coordinate

Core Learning Activities

- VersaTiles
- Inquiry Lab: Unit Rates
- Problem Solving Investigation: The Four Step Plan
- Inquiry Lab: Proportional and Non Proportional Relationships
- Inquiry Lab: Rate of Change
- Inquiry Lab: Percent Diagrams
- Inquiry Lab: Find Percents
- Problem-Solving Investigation: Determine Reasonable Answers
- Inquiry Lab: Rate of Change
- Inquiry Lab: Compound Interest

Resources

Professional & Student

Professional

Teacher-share

Textbook – Prentice Hall Mathematics Course 2 and 3

PLC

Students

Textbook – Prentice Hall Mathematics Course 2 and 3

Online textbook

Glencoe Math-Course 2: Volume 1

Review: Function using input->rule->output

- Foldable- key concept: table, graph, equation

- Foldable- key concept: percent equation and proportion

Study skill: Draw a picture

graph paper

- Graphic Organizer-slope

Graphic Organizer-compare and contrast tax and discount

- Rate Yourself
- Reflect On Essential Question
- Quick check
- Foldable

ards

Interdiscip

Assessments (Titles)

Become a travel expert performance

task

Summative: Group Project

Unit 4 Student Self-Reflection Form re: essential and guiding questions Summative: Other written assessments

Exit Tickets available on teachershare

Formative: Other written

assessments

Unit 4 Assessment Summative: Written Test

Graduation Standards

Information Literacy
Problem Solving
Spoken Communication
Written Performance

Interdisciplinary Connections

- Reason abstractly and quantitatively
- 2. Use appropriate tools strategically
- 3. Attend to precision
- 4. Look for and express regularity in repeated reasoning.
- Use real-world digital and other research tools to access, evaluate and effectively apply information appropriate for authentic tasks
- 6. Analyze, evaluate and use information responsibly to create a solution and/or a product
- 7. Evaluate both the process and the product

Last Updated: Tuesday, November 11, 2014, 1:59PM





Algebraic Reasoning II





School 2014-2015 Wednesday, November 12, 2014, 2:52PM

Unit: Algebraic Reasoning II (Week 24, 4 Weeks)



Enduring Understanding(s)/ Generalization(s)

- 1. Rewriting an expression in different forms can show how the quantities in a problem are related.
- Mathematical expressions represent relationships.

Essential Question(s)

- 1. How can you communicate mathematical ideas effectively?
- 2. How can you use numbers and symbols to represent mathematical ideas?
- 3. What does it mean to say that two quantities are equal?
- 4. How can relationships be expressed symbolically?
- 5. What strategies can be used to solve for unknowns?
- 6. How can we express real-world situations mathematically?
- 7. Where in the real world would I find patterns?
- 8. When are algebraic and numeric expressions used?
- 9. Why do we use variables?

Guiding Questions

Factual, Conceptual, Provocative

- 1. When do you use a variable?
- 2. How do you know which operation symbol to use?
- 3. When do you use an equal sign?
- 4. When do you use an inequality symbol?
- 5. How can we use variables to represent unknowns in real-world situations?
- 6. How can we use properties of operations to solve two-step equations and inequalities?

Standard(s)

Content and CCSS

CCSS: Mathematics, CCSS: Grade 7, Expressions & Equations

7.EE.A. Use properties of operations to generate equivalent expressions.

- 7.EE.A.1. Apply properties of operations as strategies to add, subtract, factor, and expand linear expressions with rational coefficients.
- 7.EE.A.2. Understand that rewriting an expression in different forms in a problem context can shed light on the problem and how the quantities in it are related.

7.EE.B. Solve real-life and mathematical problems using numerical and algebraic expressions and equations.

7.EE.B.4. Use variables to represent quantities in a real-world or mathematical problem, and construct simple equations and inequalities to solve problems by reasoning about the quantities.

Objective(s)

Bloom/ Anderson Taxonomy / DOK Language

- Use variables (3)
- Construct simple equations and inequalities (3)
- Solve problems in context (4, 5)
- Simple equations
- Simple inequalities
- Reason about quantities (4)
- Compare solutions (2)
- Graph inequality (3)
- Interpret inequality (2)
- Apply properties of operations (3)
- Factor linear expressions with rational coefficients
- Expand Linear expressions with rational coefficients
- Write an expression in different forms (3)
- Understand how rewriting an expression in different forms can show how the quantities in a problem are related (2)

Content/Topics

Skills

Critical content that students must KNOW

- Write Algebraic Expressions
- Evaluate Algebraic Expressions
- Describe and Extend Sequences
- Properties of Operations
- Use the Distributive Property
- Identify Parts of an Expression
- Simplify Algebraic Expressions
- Add Linear Expressions
- Subtract Linear Expressions
- Use Additive Inverse to Subtract
- Factor Linear Expressions
- Find the GCF of Monomials
- Solve One-Step Equations
- Properties of Equality
- Solve Equations with Rational Coefficients
- Solve Two-Step Equations
- Solving One and Two-Step Inequalities
- Properties of Inequality
- Graph Solution to Inequality

Vocabulary:

Addition Property of Equality

Addition Property of Inequality

Additive Identity Property

Algebra

Algebraic Expression

Arithmetic Sequence

Associative Property

Coefficient

Commutative Property

Constant

Counterexample

Define a Variable

Distributive Property

Division Property of Equality

Division Property of Inequality

Equation

Equivalent Expressions

Equivalent Equations

Factor

Factored Form

Like Terms

Linear Expression

Monomial

Multiplicative Identity Property

Multiplicative Property of Equality

Multiplicative Property of Inequality

Multiplicative Property of Zero

Property

Sequence

Simplest Form

Solution

Subtraction Property of Equality

Subtraction Property of Inequality

Term

Two-Step Equation

Two-Step Inequality

Variable

Transferable skills that students must be able to DO

• 2. Work independently and collaboratively to solve problems and accomplish goals.

• 5. Effectively apply the analysis, syntheses, and evaluative processes that enable productive problem solving.

Core Learning Activities

Inquiry Lab: Sequences

Problem-Solving Investigation: Make a Table Inquiry Lab: Factor Linear Expressions

Inquiry Lab: Solve One-Step Addition and Subtraction

Problems

Inquiry Lab: Multiplication Equations with Bar Diagrams
Inquiry Lab: Solve Equations with Rational Coefficients

Inquiry Lab: Solve Two-Step Equations
Inquiry Lab: More Two-Step Equations

Problem-Solving Investigation: Work Backward

Inquiry Lab: Solve Inequalities

"Expressions Activity"

"Food Expressions Activity"

VersaTiles Algebra Tiles

Resources

Professional & Student

Professional Teacher-share

Textbook – Prentice Hall Mathematics Course 2 and 3

PLC Students

Textbook - Prentice Hall Mathematics Course 2 and 3

Online textbook

Glencoe Math-Course 2: Volume 2

- Study Skill: Reading Math (key words)

Foldable- Linear Expressions

- Foldable- Solve Two-Step Equations

- Box sheets

- Graphic Organizer-Properties

Rate Yourself

- Reflect On Essential Question

- Quick check - Foldable

Assessments (Titles)

Unit 5 Student Self-Reflection Form re: essential and guiding questions Summative: Other written assessments

Exit Tickets available on teacher-

Formative: Other written assessments

"School Dance DJ" performance

task

Summative: Group Project

Unit 5 Assessment Summative: Written Test

Graduation Standards

Information Literacy
Problem Solving
Spoken Communication
Written Performance

Interdisciplinary Connections

- Reason abstractly and quantitatively
- 2. Use appropriate tools strategically
- 3. Attend to precision
- 4. Look for and express regularity in repeated reasoning.
- Use real-world digital and other research tools to access, evaluate and effectively apply information appropriate for authentic tasks
- 6. Analyze, evaluate and use information responsibly to create a solution and/or a product
- 7. Evaluate both the process and the product

Last Updated: Tuesday, November 11, 2014, 1:59PM





Congruence and Similarity





Wednesday, November 12, 2014, 2:53PM

Unit: Congruence and Similarity (Week 28, 4 Weeks)

Enduring Understanding(s)/ Generalization(s)

- 1. Reflections, translations, and rotations are actions produce congruent geometric figures in the world around us
- 2. Real-world objects can be measured indirectly using properties of similarity.
- 3. Patterns can help us draw conclusions
- 4. Rigid and non-rigid transformations play an important role in congruency and similarity.

Essential Question(s)

- 1. How can you determine congruency and similarity?
- 2. What are the similarities and differences between congruency and similarity of polygons?
- 3. How is a dilation always similar to an pre-image?
- 4. How do you use indirect measurement to find unknown lengths?
- 5. How are scale drawings and models used in everyday life?

Guiding Questions

Factual, Conceptual, Provocative

- 1. How do we apply the properties of triangles to prove congruency?
- 2. What are corresponding parts?
- 3. Are there any properties that will not prove congruency but will prove similarity?
- How are proportions and similarity used in the real world

Standard(s)

Content and CCSS

CCSS: Mathematics, CCSS: Grade 8, Geometry 8.G.A. Understand congruence and similarity using physical models, transparencies, or geometry software.

- 8.G.A.1. Verify experimentally the properties of rotations, reflections, and translations:
- 8.G.A.1a. Lines are taken to lines, and line segments to line segments of the same length.
- 8.G.A.1b. Angles are taken to angles of the same measure.
- 8.G.A.1c. Parallel lines are taken to parallel lines.
- 8.G.A.2. Understand that a two-dimensional figure is congruent to another if the second can be obtained from the first by a sequence of rotations, reflections, and translations; given two congruent figures, describe a sequence that exhibits the congruence between them.
- 8.G.A.3. Describe the effect of dilations, translations, rotations, and reflections on twodimensional figures using coordinates.
- 8.G.A.4. Understand that a two-dimensional figure is similar to another if the second can be obtained from the first by a sequence of rotations, reflections, translations, and dilations; given two similar twodimensional figures, describe a sequence that exhibits the similarity between them.

Objective(s)

Bloom/ Anderson Taxonomy / DOK Language

- VERIFY (Experimentally properties of) 2
 - Rotations
 - Reflections
 - Translations
 - Dilations
- UNDERSTAND (Congruency) 2,3
- DESCRIBE (Sequence of rotations, reflections, translations) 2,3
- UNDERSTAND (Similarity) 2,3
- DESCRIBE (Sequence of rotations, reflections, translations, dilations) - 2
- DESCRIBE (effect of dilations, translations, rotations and reflections using coordinates) 2
- PROVE (informally) 5
 - Angle relationships in parallel lines cut by a transversal
 - Sum of angles in a triangle = 180°

 8.G.A.5. Use informal arguments to establish facts about the angle sum and exterior angle of triangles, about the angles created when parallel lines are cut by a transversal, and the angle-angle criterion for similarity of triangles.

Content/Topics

Critical content that students must KNOW

- 1. Rigid Transformations
- 2. Corresponding parts of polygons
- 3. Relationships for congruency
- 4. Proportional reasoning
- 5. Non-rigid transformation
- 6. Indirect measurement

Skills

Transferable skills that students must be able to DO

- 2. Work independently and collaboratively to solve problems and accomplish goals.
- 5. Effectively apply the analysis, syntheses, and evaluative processes that enable productive problem solving.

Core Learning Activities

- 1. Geometer's Sketchpad
- 2. Illuminations website
- 3. NLVM website
- 4. TI-73 calculators
- 5. Versatiles: Proportions, Geometry

Resources

Professional & Student

Professional

Students: access to computers/internet access to TI-73 calculator Versatiles

Assessments (Titles)

Student Reflection Summative: Written Report

Students will complete a Pre and Post Unit reflection with evaluation of performance. Students will compare their self-evaluation with teacher comments,

Common Formative Assessment
Formative: Standardized Test
Students will take a series of mastery
quizzes during the course of the unit to
track student understanding and
growth.

Quarter Test

Summative: Written Test
Students will complete a common
quarter test covering all of the
standards taught during that marking
period.

Indirect Measurement WebQuest Summative: Technology Project Students will complete an indirect

measurement webquest during which they demonstrate their ability to indirectly measure varying objects and distances using similarity.

Graduation Standards

Information Literacy
Problem Solving
Spoken Communication
Written Performance

Interdisciplinary Connections

- Reason abstractly and quantitatively
- 2. Use appropriate tools strategically
- 3. Attend to precision
- 4. Look for and express regularity in repeated reasoning.
- Use real-world digital and other research tools to access, evaluate and effectively apply information appropriate for authentic tasks
- 6. Analyze, evaluate and use information



Inferences about Populations



Collaboration Math Grade 7 Accelerated Grade 7 Mathematics Newtown Middle



School 2014-2015 Wednesday, November 12, 2014, 2:54PM

Unit: Inferences about Populations (Week 32, 3 Weeks)

Enduring Understanding(s)/ Generalization(s)

- 1. Understand that statistics can be used to gain information about a population by examining a sample of the population; generalizations about a population from a sample are valid only if the sample is representative of that population.
- 2. Understand that random sampling tends to produce representative samples and support valid inferences.
- 3. The way data is collected, organized and displayed influences interpretation

Essential Question(s)

- 1. How do I interpret data for a specific population and draw conclusions?
- 2. What inferences can I make from sample data?
- 3. How do you know which type of graph to use when displaying data?

Guiding Questions

Factual, Conceptual, Provocative

- 1. When is a bar graph used to display data?
- 2. When is a line graph used to display data?
- 3. When is a double dot plot used to display data?
- 4. When is a double box plot used to display data?
- 5. What is the benefit of looking at only a sample of the population?
- 6. When is a sample valid?
- 7. Why is random sampling effective?

Standard(s)

Content and CCSS

CCSS: Mathematics, CCSS: Grade 7, Statistics & Probability

7.SP.A. Use random sampling to draw inferences about a population.

- 7.SP.A.1. Understand that statistics can be used to gain information about a population by examining a sample of the population; generalizations about a population from a sample are valid only if the sample is representative of that population. Understand that random sampling tends to produce representative samples and support valid inferences.
- 7.SP.A.2. Use data from a random sample to draw inferences about a population with an unknown characteristic of interest. Generate multiple samples (or simulated samples) of the same size to gauge the variation in estimates or predictions.

7.SP.B. Draw informal comparative inferences about two populations.

7.SP.B.3. Informally assess the degree of visual overlap of two numerical data distributions with similar variabilities, measuring the difference

Objective(s)

Bloom/ Anderson Taxonomy / DOK Language

- Understand and Use Statistics 2
- Examine a Sample of the Population 2,3
- Generalize information about a population 4,5
- Determine if a sample is representative/valid 3,4
- Use measures of center and measures of variability for numerical data from random samples - 4,5
- Draw informal comparative inferences
- Use data from a random sample
- Draw inferences about a population 4,5
- Generate multiple samples of the same size 3
- Gauge the variation in estimates or predictions
- Express and Calculate the difference between the centers of two numerical data distributions as a multiple of a measure of variability - mean absolute deviation - 3

- between the centers by expressing it as a multiple of a measure of variability.
- 7.SP.B.4. Use measures of center and measures of variability for numerical data from random samples to draw informal comparative inferences about two populations.

Content/Topics

Critical content that students must KNOW

- Make Predictions Using Ratios
- Make Predictions Using Equations
- Biased and Unbiased Samples
- Use Multiple Data Samples
- Use Sampling to Predict
- Use a Graph
- Collect Data
- Identify a Misleading Graph
- Identify Misleading Statistics
- Compare Two Populations
- Recognize Visual Overlap
- Calculate Difference in Means
- Calculate Mean Absolute Deviation
- Select an Appropriate Display

Vocabulary:

Biased Sample

Convenience Sample

Difference in Means

Double Box Plot

Double Dot Plot

Mean Absolute Deviation

Population

Sample

Simple Random Sample

Statistics

Survey

Systematic Random Sample

Unbiased Sample

Visual Overlap

Voluntary Response Sample

Skills

Transferable skills that students must be able to DO

- 2. Work independently and collaboratively to solve problems and accomplish goals.
- 5. Effectively apply the analysis, syntheses, and evaluative processes that enable productive problem solving.

Core Learning Activities

Inquiry Lab: Multiple Samples of Data

Problem-Solving Investigation: Use a Graph

Inquiry Lab: Collect Data

Inquiry Lab: Visual Overlap of Data Distributions
Market Research Performance Assessment

Resources

Professional & Student

Professional

Teacher-share

Textbook – Prentice Hall Mathematics Course 2 and 3

PLC

Students

Textbook – Prentice Hall Mathematics Course 2 and 3

Online textbook

Glencoe Math-Course 2: Volume 2

- Study Skill: Writing Math
- Graph paper
- Graphic Organizer-Biased and Unbiased Samples
- Rate Yourself
- Reflect On Essential Question
- Quick check

- Foldable		
Assessments (Titles)	Graduation Standards	Interdisciplinary Connections
Unit 6 Student Self-Reflection Form re: essential and guiding questions Summative: Other written assessments Exit Tickets available on teachershare Formative: Other written assessments Unit 6 Assessment Summative: Written Test Market Research performance task Summative: Group Project	Information Literacy Problem Solving Spoken Communication Written Performance	 Reason abstractly and quantitatively Use appropriate tools strategically Attend to precision Look for and express regularity in repeated reasoning. Use real-world digital and other research tools to access, evaluate and effectively apply information appropriate for authentic tasks Analyze, evaluate and use information responsibly to create a solution and/or a product Evaluate both the process and the product

Last Updated: Tuesday, November 11, 2014, 2:35PM





Volume

Collaboration Math Grade 7 Accelerated Grade 7 Mathematics Newtown Middle



School 2014-2015

Wednesday, November 12, 2014, 2:54PM

Unit:	Volume	(Week 35,	3 Weeks) 🚟

Enduring Understanding(s)/ Generalization(s)

1. The knowledge of the formulas for the volumes of cones, cylinders and spheres can be used to solve real-world and mathematical problems.

Essential Question(s)

- 1. How can the volume of 3-D objects be used to solve real world problems?
- 2. Is the exact answer or the estimated answer more beneficial in the real world?
- 3. Why are formulas important in math and science?

Guiding Questions

Factual, Conceptual, Provocative

- 1. How are some 3-D figures related to circles?
- 2. How does multiplying the dimensions of a 3-D figure by a scale factor affect its volume?
- 3. How does the knowledge of a solid assist in finding the volume of a composite or portion of a solid?

Standard(s)

Content and CCSS

CCSS: Mathematics, CCSS: Grade 8, Geometry 8.G.C. Solve real-world and mathematical problems involving volume of cylinders, cones, and spheres.

 8.G.C.9. Know the formulas for the volumes of cones, cylinders, and spheres and use them to solve real-world and mathematical problems.

Objective(s)

Bloom/ Anderson Taxonomy / DOK Language

- Know the formulas for the volumes of cones, cylinders, and spheres - 2 8.G.9
- Apply the formulas for volumes of cones, cylinders, and spheres to solve real-world and mathematical problems. - 3
- Solve volume problems in context. 3

Content/Topics

Critical content that students must KNOW

- 1. Identify 3-D figures from their attributes
- 2. Use the formula for the volume of the 3-D figure (cones, cylinders, and spheres)

Skills

Transferable skills that students must be able to DO

- 2. Work independently and collaboratively to solve problems and accomplish goals.
- 5. Effectively apply the analysis, syntheses, and evaluative processes that enable productive problem solving.

Core Learning Activities

- Web Quest
- TI-73 calculators
- Versatiles:

Resources

Professional & Student

Professional:

Text: Prentice Hall Math Course 3

Ancillaries provided by publisher

Math Department staff generated materials

Math Department reference books

Internet resources

Students: access to computers/internet

www.phschool.com www.drmath.com www.purplemath.com www.kahnacademy.org

Illuminations

National Council of Virtual Manipulative

Text: Prentice Hall Math Course 3
access to TI-73 calculator
Versatiles

Assessments (Titles)

Packing Predicament Summative: Group Project

Students will complete a performance to pack the trunk of a car for a vacation using various volume formulas.

Unit Test

Summative: Written Test

Quarter Test

Summative: Standardized Test

Graduation Standards

Information Literacy
Problem Solving
Spoken Communication
Written Performance

Interdisciplinary Connections


- Reason abstractly and quantitatively
- 2. Use appropriate tools strategically
- 3. Attend to precision
- 4. Look for and express regularity in repeated reasoning.
- 5. Use real-world digital and other research tools to access, evaluate and effectively apply information appropriate for authentic tasks
- 6. Analyze, evaluate and use information responsibly to create a solution and/or a product
- 7. Evaluate both the process and the product

Last Updated: Tuesday, November 11, 2014, 1:59PM






Probability



Collaboration Math Grade 7 Accelerated Grade 7 Mathematics Newtown Middle



School 2014-2015

Wednesday, November 12, 2014, 2:55PM

Unit: Probability (Week 38, 3 Weeks)



Enduring Understanding(s)/ Generalization(s)

- 1. Understand probability measures the likelihood of an event to occur.
- 2. Understand probability helps to analyze the risk in a situation and make informed decisions.
- 3. Understand probability is used to make inferences and predictions about a situation.

Essential Question(s)

- 1. How can you find the number of outcomes of more than one event?
- 2. How can you predict the outcome of future events?
- 3. How can you determine the likelihood of an event?
- 4. How do independent and dependent events differ?
- 5. What is the difference between theoretical and experimental probability?

Guiding Questions

Factual, Conceptual, Provocative

- 1. How can you use theoretical probability to predict the outcome of future events?
- 2. How can you use experimental probability to predict the outcome of future events?
- 3. How can you use sample space to predict the outcome of future events?
- 4. How can you use simulation to predict the outcome of future events?

Standard(s)

Content and CCSS

CCSS: Mathematics, CCSS: Grade 7, Statistics & Probability

7.SP.C. Investigate chance processes and develop, use. and evaluate probability models.

- 7.SP.C.5. Understand that the probability of a chance event is a number between 0 and 1 that expresses the likelihood of the event occurring. Larger numbers indicate greater likelihood. A probability near 0 indicates an unlikely event, a probability around 1/2 indicates an event that is neither unlikely nor likely, and a probability near 1 indicates a likely event.
- 7.SP.C.6. Approximate the probability of a chance event by collecting data on the chance process that produces it and observing its long-run relative frequency, and predict the approximate relative frequency given the probability.
- 7.SP.C.7. Develop a probability model and use it to find probabilities of events. Compare probabilities from a model to observed frequencies: if the agreement is not good, explain possible sources of the discrepancy.
- 7.SP.C.7a. Develop a uniform probability model by assigning equal probability to all outcomes, and use the model to determine probabilities of events.
- 7.SP.C.7b. Develop a probability model (which may

Objective(s)

Bloom/ Anderson Taxonomy / DOK Language

- Develop and use
 - a uniform probability model 3,6
 - a probability model which may not be uniform -3,6
- Find
 - probabilities of simple events 3
 - probability of compound events using organized lists, tables, tree diagrams and simulation - 3
 - frequencies for compound events 3
- Compare probabilities from a model to observed frequencies - 2
- Explain possible sources of the discrepancy 5
- Observe frequencies in data 1
- Understand 2
 - probability of a chance event is a number between 0 and 1
 - probability of a compound event is the fraction of outcomes in the sample space
- Predict approximate relative frequency 5

- not be uniform) by observing frequencies in data generated from a chance process.
- 7.SP.C.8. Find probabilities of compound events using organized lists, tables, tree diagrams, and simulation.
- 7.SP.C.8a. Understand that, just as with simple events, the probability of a compound event is the fraction of outcomes in the sample space for which the compound event occurs.
- 7.SP.C.8b. Represent sample spaces for compound events using methods such as organized lists, tables and tree diagrams. For an event described in everyday language (e.g., "rolling double sixes"), identify the outcomes in the sample space which compose the event.
- 7.SP.C.8c. Design and use a simulation to generate frequencies for compound events.

Content/Topics

Critical content that students must KNOW

- Determine Probability of Simple Events
- Find and use Relative Frequency
- Experimental and Theoretical Probability
- Predict Future Events
- Determine Probability of Compound Events
- Find a Sample Space
- Find Probability
- Simulations
- Model Equally Likely Outcomes
- Model Unequally Likely Outcomes
- Fundamental Counting Principle
- Permutations
- Probability of Independent Events
- Probability of Dependent Events

Vocabulary:

Complementary Events

Compound Events

Dependent Events

Chance Events (old-Experimental Probability)

Fair

Fundamental Counting Principle

Independent Events

Outcome

Permutation

Probability

Random

Relative Frequency

Sample Space

Simple Event

Simulation

Theoretical Probability

Tree Diagram

Uniform Probability Model

Unfair

Core Learning Activities

Skills

Transferable skills that students must be able to DO

- 2. Work independently and collaboratively to solve problems and accomplish goals.
- 5. Effectively apply the analysis, syntheses, and evaluative processes that enable productive problem solving.

Inquiry Lab: Relative Frequency Problem-Solving Investigation: Act it Out Inquiry Lab: Fair and Unfair Games Inquiry Lab: Simulate Compound Events Inquiry Lab: Independent and Dependent Events

Career in Medicine

Professional & Student Professional Teacher-share

Textbook – Prentice Hall Mathematics Course 2 and 3

PLC Students

Textbook - Prentice Hall Mathematics Course 2 and 3

Online textbook

Glencoe Math-Course 2: Volume 2 Graphic Organizer-Outcomes

Foldable - Probability Example/Picture

Rate Yourself

Reflect On Essential Question

Quick check - Foldable

Assessments (Titles)

Unit 7 Student Self-Reflection Form re: essential and guiding questions Summative: Other written assessments

Exit Tickets available on teachershare Formative: Other written assessments

Unit 7 Assessment Summative: Written Test

Graduation Standards

Information Literacy **Problem Solving** Spoken Communication Written Performance

Interdisciplinary Connections

- 1. Reason abstractly and quantitatively
- 2. Use appropriate tools strategically
- 3. Attend to precision
- 4. Look for and express regularity in repeated reasoning.
- 5. Use real-world digital and other research tools to access, evaluate and effectively apply information appropriate for authentic tasks
- 6. Analyze, evaluate and use information responsibly to create a solution and/or a product
- 7. Evaluate both the process and the product

Last Updated: Tuesday, November 11, 2014, 1:59PM

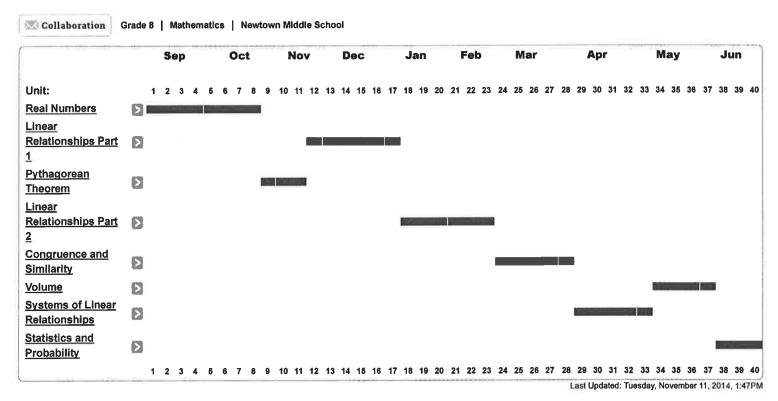




Newtown Public Schools

Course Assignments > Math Grade 8







Real Numbers





Wednesday, November 12, 2014, 3:05PM

Unit: Real Numbers (Week 1, 8 Weeks)



Enduring Understanding(s)/ Generalization(s)

- 1. Operations create relationships among numbers.
- 2. Acknowledge the reasonableness of a quantitative outcome from using good number sense and estimation strategies.

Essential Question(s)

- 1. What is the difference between rational and irrational numbers?
- 2. What makes estimation reasonable?
- 3. Where would you find the very big and very small numbers?
- 4. How would you most efficiently use very big and very small numbers?
- 5. When is it acceptable to approximate versus being exact?

Guiding Questions

Factual, Conceptual, Provocative

- 1. This number is an example of which type of number?
- 2. Which type of number converts to a fraction or a decimal?
- 3. What is a perfect square/perfect cube?
- 4. What is a good process to find a reasonable approximation of an irrational number?
- 5. How do we apply the properties of integers to exponents?
- 6. How do we apply Scientific Notation in the Real World?

Standard(s)

Content and CCSS

CCSS: Mathematics, CCSS: Grade 8, The Number

8.NS.A. Know that there are numbers that are not rational, and approximate them by rational numbers.

- 8.NS.A.1. Understand informally that every number has a decimal expansion; the rational numbers are those with decimal expansions that terminate in 0s or eventually repeat. Know that other numbers are called irrational.
- 8.NS.A.2. Use rational approximations of irrational numbers to compare the size of irrational numbers. locate them approximately on a number line diagram, and estimate the value of expressions

CCSS: Mathematics, CCSS: Grade 8, Expressions & Equations

8.EE.A. Work with radicals and integer exponents.

- 8.EE.A.1. Know and apply the properties of integer exponents to generate equivalent numerical expressions.
- 8.EE.A.2. Use square root and cube root symbols to represent solutions to equations of the form $x^2 = p$

Objective(s)

Bloom/ Anderson Taxonomy / DOK Language

KNOW (rational and irrational numbers) - 2 UNDERSTAND (decimal expansion) -2 SHOW (decimal expansion repeats) -2 CONVERT (repeating decimal expansion to a rational number) -3

USE: integer power of 10

ESTIMATE (large or small quantities) - 3 EXPRESS (magnitude of numbers using powers of 10) - 2

rational approximations or irrational numbers

COMPARE (sizes or rational numbers) - 1 LOCATE (rational numbers approximately on the number line) - 2

ESTIMATE (value of expressions) - 2

Square root and cube root symbols

REPRESENT (solutions to equations) - 2 EVALUATE (square roots of perfect squares and cubed roots of

perfect cubes) - 1,3

Scientific Notation

REPRESENT (very large and very small numbers) - 2 CHOOSE (units of appropriate size) - 3

KNOW/APPLY (properties of integer exponents) - 3 GENERATE (equivalent numerical expressions) - 3

and $x^3 = p$, where p is a positive rational number. Evaluate square roots of small perfect squares and cube roots of small perfect cubes. Know that $\sqrt{2}$ is irrational.

- 8.EE.A.3. Use numbers expressed in the form of a single digit times a whole-number power of 10 to estimate very large or very small quantities, and to express how many times as much one is than the other.
- 8.EE.A.4. Perform operations with numbers expressed in scientific notation, including problems where both decimal and scientific notation are used. Use scientific notation and choose units of appropriate size for measurements of very large or very small quantities (e.g., use millimeters per year for seafloor spreading). Interpret scientific notation that has been generated by technology.

CALCULATE/CONVERT (numbers expressed in scientific notation/decimal form) - 4

INTERPRET (scientific notation generated by technology) -

Content/Topics

Critical content that students must KNOW

- 1. Conversion of terminating and repeating decimals to fractions
- 2. Identify irrational numbers
- 3. Identify perfect squares/cubes
- 4. State the square/cubed root for perfect squares/cubes
- 5. Approximate square/cubed roots
- 6. Powers (x/÷ rules, power to a power, fractional, zero and negative exponents)
- 7. Scientific Notation (convert and compare, products and quotients)

Skills

Transferable skills that students must be able to DO

- 2. Work independently and collaboratively to solve problems and accomplish goals.
- 5. Effectively apply the analysis, syntheses, and evaluative processes that enable productive problem solving.

Core Learning Activities

- 1. Web Quest
- TI-73 calculators
- 3. Versatiles: Real Numbers, Expressions & Equations

Resources

Professional & Student

Professional

Students: access to computers/internet

access to TI-73 calculator

Versatiles

Assessments (Titles)

Quarter 1 Test Summative: Written Test

A test of all of the material for quarter 1. given by every grade 8 math teacher...

Common Formative Assessment Formative: Written Test

One of 6 Common Formative Assessments given during the unit to track student growth for each standard.

Student Reflection

Summative: Written Report Students will complete a pre and post written reflection on the topics covered

Graduation Standards

Information Literacy Problem Solving Spoken Communication Written Performance

Interdisciplinary Connections

- 1. Reason abstractly and quantitatively
- 2. Use appropriate tools strategically
- 3. Attend to precision
- 4. Look for and express regularity in repeated reasoning.
- 5. Use real-world digital and other research tools to access, evaluate and effectively apply information appropriate for authentic tasks
- 6. Analyze, evaluate and use information responsibly to create

in the unit. Students will evaluate their individual performance and compare it to the evaluation by the instructor.	a solution and/or a product 7. Evaluate both the process and the product
Exponent Web Quest Summative: Technology Project Students will complete a webquest on the use of exponents in the real world.	

<< Previous Year

Last Updated: Monday, November 10, 2014, 3:59PM





Linear Relationships Part 1





Wednesday, November 12, 2014, 3:07PM

Unit: Linear Relationships Part 1 (Week 12, 6 Weeks)



Enduring Understanding(s)/ Generalization(s)

- 1. Mathematical models can be used to clarify real-world relationships.
- 2. Real world situations can be represented symbolically and graphically.
- 3. Algebraic expressions and equations generalize relationships from specific cases.

Essential Question(s)

- 1. How can algebraic expressions help solve real world problems?
- 2. How can mathematical models be used to describe real-world situations?
- 3. How can algebraic expressions and equations be used to show relationships?

Guiding Questions

Factual, Conceptual, Provocative

- 1. What does a variable represent in an equation?
- 2. How do we use inverse operations to solve algebraic equations?
- 3. How can we use the number properties to simplify an equation?
- 4. What types of solutions can equations have?

Standard(s)

Content and CCSS

CCSS: Mathematics, CCSS: Grade 8, Expressions & Equations

8.EE.C. Analyze and solve linear equations and pairs of simultaneous linear equations.

- 8.EE.C.7. Solve linear equations in one variable.
- 8.EE.C.7a. Give examples of linear equations in one variable with one solution, infinitely many solutions, or no solutions. Show which of these possibilities is the case by successively transforming the given equation into simpler forms, until an equivalent equation of the form x = a, a = a, or a = bresults (where a and b are different numbers).
- 8.EE.C.7b. Solve linear equations with rational number coefficients, including equations whose solutions require expanding expressions using the distributive property and collecting like terms.

Objective(s)

Bloom/ Anderson Taxonomy / DOK Language

- SOLVE (linear equations) 3
- Transform (equations) 3
- EXPAND (expressions) 3
 - Use the distributive property
 - Collect (like terms)

Content/Topics

Critical content that students must KNOW

- 1. algebraic method to solve two-step equations with rational coefficient
- 2. combining similar terms
- 3. simplify the distributive property
- 4. method to solve equations with variable on

Skills

Transferable skills that students must be able to DO

- 2. Work independently and collaboratively to solve problems and accomplish goals.
- 5. Effectively apply the analysis, syntheses, and evaluative processes that enable productive problem

both sides of the equal sign3 possible cases for the solution to an equation (x=a, a=a, or a=b results)

solving.

Core Learning Activities

Manipulatives: (Algebra Tiles, Equation Balance)
VersaTiles: Algebraic Expressions & Equations, Algebra 1 &

Linear Functions

Resources

Professional & Student

Professional:

Text: Prentice Hall Math Course 3
Ancillaries provided by publisher

Math Department staff generated materials

Math Department reference books

Internet resources

Students: access to computers/internet

www.phschool.com www.drmath.com www.purplemath.com www.kahnacademy.org

Text: Prentice Hall Math Course 3

Access to TI-73 calculator

VersaTiles Algebra Tiles

Assessments (Titles)

Quarter Test

Summative: Standardized Test
Students are given a grade level
standardized quarter test at the end of
each quarter. Questions from our
beginning of the year diagnostic are
repeated to show student growth.

Student Written Reflection Summative: Written Report

Students prepared a written reflection based on their new understanding after instruction in the unit

Unit Test

Summative: Written Test

Common Formative Assessment

Formative: Written Test
Students take a CF to assess where

they are in the equation unit.

Graduation Standards

Information Literacy Problem Solving Spoken Communication Written Performance

Interdisciplinary Connections

- Reason abstractly and quantitatively
- 2. Use appropriate tools strategically
- 3. Attend to precision
- 4. Look for and express regularity in repeated reasoning.
- Use real-world digital and other research tools to access, evaluate and effectively apply information appropriate for authentic tasks
- 6. Analyze, evaluate and use information responsibly to create a solution and/or a product
- 7. Evaluate both the process and the product

<< Previous Year

Last Updated: Tuesday, November 11, 2014, 1:15PM

Atlas Version 8.0.4 © Rubicon International 2014. All rights reserved





Pythagorean Theorem





Wednesday, November 12, 2014, 3:07PM

Unit: Pythagorean Theorem (Week 9, 3 Weeks)

Enduring Understanding(s)/ Generalization(s)

- 1. Pythagorean Theorem is one of the most important relationships in all mathematics.
- 2. Applying Pythagorean Theorem helps you solve interesting problems with distance and length.

Essential Question(s)

- Where in the real-world can you apply Pythagorean Theorem
- 2. What is the meaning of Pythagorean Theorem?
- 3. How are real numbers and the Pythagorean Theorem used in every day life?
- 4. What is the relationship of Pythagorean Theorem and slope
- 5. Where does Pythagorean Theorem apply in a 3-D figure?

Guiding Questions

Factual, Conceptual, Provocative

- 1. Will the Pythagorean Theorem work for triangles that are not right triangles?
- 2. How can you use any two sides of a right triangle to find the third side?
- 3. How can you use the Pythagorean Theorem to find the length of any line segment on a coordinate plane that is not vertical or horizontal?
- 4. How can you use Pythagorean Theorem to determine the diagonal of a 3-D figure?

Standard(s)

Content and CCSS

CCSS: Mathematics, CCSS: Grade 8, Geometry 8.G.B. Understand and apply the Pythagorean Theorem.

- 8.G.B.6. Explain a proof of the Pythagorean Theorem and its converse.
- 8.G.B.7. Apply the Pythagorean Theorem to determine unknown side lengths in right triangles in real-world and mathematical problems in two and three dimensions.
- 8.G.B.8. Apply the Pythagorean Theorem to find the distance between two points in a coordinate system.

Objective(s)

Bloom/ Anderson Taxonomy / DOK Language

- Explain a proof of the Pythagorean Theorem and its converse. -4
- 2. Apply the Pythagorean Theorem to determine unknown side lengths in right triangles in real-world and mathematical problems in two and three dimensions. 3
- 3. Apply the Pythagorean Theorem to find the distance between two points in a coordinate plane 3

Content/Topics

Critical content that students must KNOW

- Explain a proof of Pythagorean Theorem andits converse.
- 2. Find missing side in a right triangle (leg and Hypotenuse).
- 3. Find the distance between 2 points using Pythagorean Theorem.
- 4. Find the length of the diagonal of a 3-D Figure
- 5. Find the slant height of a cone and pyramid using

Skills

Transferable skills that students must be able to DO

- 2. Work independently and collaboratively to solve problems and accomplish goals.
- 5. Effectively apply the analysis, syntheses, and evaluative processes that enable productive problem solving.

the Pythagorean theorem.

Core Learning Activities

TI-73 calculators
Pythagorean Project

VersaTiles: Algebra 1 & Expressions & Equations

Resources

Professional & Student

Professional:

Text: Prentice Hall Math Course 3
Ancillaries provided by publisher
Math Department staff generated materials
Math Department reference books

Internet resources

Students: access to computers/internet

www.phschool.com www.drmath.com www.purplemath.com www.kahnacademy.org

Text: Prentice Hall Math Course 3

Access to TI-73 calculator

VersaTiles

Assessments (Titles)

Quarterly Assessment Summative: Written Test

Students will take a grade level assessment at the end of each marking period covering all of the topics learned in class.

Common Formative Assessments (4) Formative: Written Test

Students will take 4 common formative assessments to measure mastery of the different topics within the unit.

- 1. Find missing side of a right triangle
- 2. Distance between 2 points
- 3. Proving right triangles
- Application of Pythagorean
 Theorem

KWL Chart

Formative: Written Report

Students will complete a KWL chart at the beginning of the unit to demonstrate pre-knowledge of the concepts being taught.

Student Reflection

Summative: Written Report

Students will provide a self evaluation report analyzing their growth from preassessment to end of unit assessment. Students will compare their analysis to that of the teacher.

Graduation Standards

Information Literacy
Problem Solving
Spoken Communication
Written Performance

Interdisciplinary Connections

- Reason abstractly and quantitatively
- 2. Use appropriate tools strategically
- 3. Attend to precision
- 4. Look for and express regularity in repeated reasoning.
- Use real-world digital and other research tools to access, evaluate and effectively apply information appropriate for authentic tasks
- 6. Analyze, evaluate and use information responsibly to create a solution and/or a product
- 7. Evaluate both the process and the product



Linear Relationships Part 2





Wednesday, November 12, 2014, 3:08PM

Unit: Linear Relationships Part 2 (Week 18, 6 Weeks)



Enduring Understanding(s)/ Generalization(s)

- 1. Data can be expressed in varying formats.
- 2. Functions are used to map data in a very particular way.

Essential Question(s)

- 1. In what forms can functions be represented?
- 2. How do you manipulate data? (graphically, algebraically, numerically, and verbally)
- 3. Is the y-intercept always a relevant value?
- 4. What connections can we make between proportional relationships, line, and linear equations?

Guiding Questions

Factual, Conceptual, Provocative

- 1. What is a function?
- 2. Are all functions linear?
- 3. What are the different ways to display data?
- 4. What is the difference between an independent and a dependent variable?
- 5. What is meant by the y-intercept? (graphically and verbally)
- 6. How do you correctly label a graph?
- 7. How does slope relate to unit rate?

Standard(s)

Content and CCSS

CCSS: Mathematics, CCSS: Grade 8, Expressions & **Equations**

8.EE.B. Understand the connections between proportional relationships, lines, and linear equations.

- 8.EE.B.5. Graph proportional relationships. • interpreting the unit rate as the slope of the graph. Compare two different proportional relationships represented in different ways. For example, compare a distance-time graph to a distance-time equation to determine which of two moving objects has greater speed.
- 8.EE.B.6. Use similar triangles to explain why the slope m is the same between any two distinct points on a non-vertical line in the coordinate plane; derive the equation y = mx for a line through the origin and the equation y = mx + b for a line intercepting the vertical axis at b.

CCSS: Mathematics, CCSS: Grade 8, Functions 8.F.A. Define, evaluate, and compare functions.

- 8.F.A.1. Understand that a function is a rule that assigns to each input exactly one output. The graph of a function is the set of ordered pairs consisting of an input and the corresponding output.
- 8.F.A.3. Interpret the equation y = mx + b as

Objective(s)

Bloom/ Anderson Taxonomy / DOK Language

- GRAPH (proportional relationships) 4
- INTERPRET (unit rate as slope) 2
- COMPARE (proportional relationships) 2
- EXPLAIN (why slope is the same between any two points on a non-vertical line using similar triangles) -
- DERIVE (linear equations y=mx and y=mx+b) 3
- UNDERSTAND (function is a rule) 2
- GRAPH (sets of ordered pairs)
- COMPARE (functions) 3
 - Algebraically
 - Graphically
 - Numerically in tables
 - Verbal descriptions
- CONSTRUCT (function) 3
- DETERMINE (rate of change and initial value of a function)
- READ (table or graph)
- GIVE (examples of non-linear functions) 2
- DESCRIBE (functional relationship between two quantities) - 2
- DRAW (graph from a verbal description) 3

defining a linear function, whose graph is a straight line; give examples of functions that are not linear.

8.F.B. Use functions to model relationships between quantities.

- 8.F.B.4. Construct a function to model a linear relationship between two quantities. Determine the rate of change and initial value of the function from a description of a relationship or from two (x, y) values, including reading these from a table or from a graph. Interpret the rate of change and initial value of a linear function in terms of the situation it models, and in terms of its graph or a table of values.
- 8.F.B.5. Describe qualitatively the functional relationship between two quantities by analyzing a graph (e.g., where the function is increasing or decreasing, linear or nonlinear). Sketch a graph that exhibits the qualitative features of a function that has been described verbally.

Content/Topics

Critical content that students must KNOW

- 1. Understand connections between proportional relationships, line and Ilinear equations
- 2. Distinguish between a function vs. relation
- 3. Graph functions (from table, equation, or verbally)
- 4. Find rate of change (table, graph, equation, 2 plotted points)
- 5. Find the y-intercept (table, graph, equation, verbally)
- 6. Identify non-linear functions
- 7. State functional relationships

Skills

Transferable skills that students must be able to DO

- 2. Work independently and collaboratively to solve problems and accomplish goals.
- 5. Effectively apply the analysis, syntheses, and evaluative processes that enable productive problem solving.

Core Learning Activities

- 1. Project: "Stressed Out"
- 2. TI-73 calculators
- VersaTiles: Algebra 1 & Linear Functions, Algebra 1 & Functions, Algebra 1 & Polynomials and Non-Linear Functions

Resources

Professional & Student

Professional:

Text: Prentice Hall Math Course 3
Ancillaries provided by publisher

Math Department staff generated materials

Math Department reference books

Internet resources

Students: access to computers/internet

www.phschool.com

www.drmath.com

www.purplemath.com www.kahnacademy.org

Text: Prentice Hall Math Course 3

Access to TI-73 calculator

VersaTiles

Assessments (Titles)

Unit Test

Graduation Standards

Information Literacy Problem Solving

Interdisciplinary Connections

1. Reason abstractly and

Summative: Written Test	Spoken Communication	quantitatively
	Written Performance	Use appropriate tools
Quarter test		strategically
Summative: Standardized Test		3. Attend to precision
		4. Look for and express regularity
Linear Graph performance task		in repeated reasoning.
Summative: Personal Project Students develop a graph for a linear relationship of their choice.		5. Use real-world digital and other research tools to access, evaluate and effectively apply information appropriate for authentic tasks
		Analyze, evaluate and use information responsibly to create a solution and/or a product
		7. Evaluate both the process and the product

<< Previous Year

Last Updated: Tuesday, November 11, 2014, 1:19PM

Atlas Version 8.0.4 © Rubicon International 2014. All rights reserved





Congruence and Similarity





Wednesday, November 12, 2014. 3:08PM

Unit: Congruence and Similarity (Week 24, 5 Weeks)



Enduring Understanding(s)/ Generalization(s)

- 1. Reflections, translations, and rotations are actions produce congruent geometric figures in the world around us
- 2. Real-world objects can be measured indirectly using properties of similarity.
- 3. Patterns can help us draw conclusions
- 4. Rigid and non-rigid transformations play an important role in congruency and similarity.

Essential Question(s)

- 1. How can you determine congruency and similarity?
- 2. What are the similarities and differences between congruency and similarity of polygons?
- 3. How is a dilation always similar to an pre-image?
- 4. How do you use indirect measurement to find unknown lengths?
- 5. How are scale drawings and models used in everyday life?

Guiding Questions

Factual, Conceptual, Provocative

- 1. How do we apply the properties of triangles to prove congruency?
- 2. What are corresponding parts?
- 3. Are there any properties that will not prove congruency but will prove similarity?
- 4. How are proportions and similarity used in the real world

Standard(s)

Content and CCSS

CCSS: Mathematics, CCSS: Grade 8, Geometry 8.G.A. Understand congruence and similarity using physical models, transparencies, or geometry software.

- 8.G.A.1. Verify experimentally the properties of rotations, reflections, and translations:
- 8.G.A.1a. Lines are taken to lines, and line segments to line segments of the same length.
- 8.G.A.1b. Angles are taken to angles of the same measure.
- 8.G.A.1c. Parallel lines are taken to parallel lines.
- 8.G.A.2. Understand that a two-dimensional figure is congruent to another if the second can be obtained from the first by a sequence of rotations, reflections, and translations; given two congruent figures, describe a sequence that exhibits the congruence between them.
- 8.G.A.3. Describe the effect of dilations, translations, rotations, and reflections on twodimensional figures using coordinates.
- 8.G.A.4. Understand that a two-dimensional figure is similar to another if the second can be obtained from the first by a sequence of rotations, reflections, translations, and dilations; given two similar twodimensional figures, describe a sequence that exhibits the similarity between them.
- 8.G.A.5. Use informal arguments to establish facts

Objective(s)

Bloom/ Anderson Taxonomy / DOK Language

- VERIFY (Experimentally properties of) 2
 - Rotations
 - Reflections
 - **Translations**
 - **Dilations**
- UNDERSTAND (Congruency) 2,3
- DESCRIBE (Sequence of rotations, reflections, translations) - 2,3
- UNDERSTAND (Similarity) 2.3
- DESCRIBE (Sequence of rotations, reflections, translations, dilations) - 2
- DESCRIBE (effect of dilations, translations, rotations and reflections using coordinates) - 2
- PROVE (informally) 5
 - Angle relationships in parallel lines cut by a transversal
 - Sum of angles in a triangle = 180°

about the angle sum and exterior angle of triangles, about the angles created when parallel lines are cut by a transversal, and the angle-angle criterion for similarity of triangles.

Content/Topics

Critical content that students must KNOW

- 1. Rigid Transformations
- 2. Corresponding parts of polygons
- 3. Relationships for congruency
- 4. Proportional reasoning
- 5. Non-rigid transformation
- 6. Indirect measurement

Skills

Transferable skills that students must be able to DO

- 2. Work independently and collaboratively to solve problems and accomplish goals.
- 5. Effectively apply the analysis, syntheses, and evaluative processes that enable productive problem solving.

Core Learning Activities

- 1. Geometer's Sketchpad
- 2. Illuminations website
- 3. NLVM website
- 4. TI-73 calculators
- 5. Versatiles: Proportions, Geometry

Resources

Professional & Student

Professional

Students: access to computers/internet access to TI-73 calculator

Versatiles

Assessments (Titles)

Student Reflection Summative: Written Report

Students will complete a Pre and Post Unit reflection with evaluation of performance. Students will compare their self-evaluation with teacher comments.

Common Formative Assessment Formative: Standardized Test

Students will take a series of mastery quizzes during the course of the unit to track student understanding and growth.

Quarter Test

Summative: Written Test

Students will complete a common quarter test covering all of the standards taught during that marking period.

Indirect Measurement WebQuest Summative: Technology Project

Students will complete an indirect measurement webquest during which they demonstrate their ability to indirectly measure varying objects and distances using similarity.

Graduation Standards

Information Literacy Problem Solving Spoken Communication Written Performance

Interdisciplinary Connections

- 1. Reason abstractly and quantitatively
- 2. Use appropriate tools strategically
- 3. Attend to precision
- 4. Look for and express regularity in repeated reasoning.
- 5. Use real-world digital and other research tools to access, evaluate and effectively apply information appropriate for authentic tasks
- 6. Analyze, evaluate and use information



Volume



Collaboration Math Grade 8 Grade 8 Mathematics Newtown Middle School 2014-



Wednesday, November 12, 2014, 3:09PM

Unit: Volume (Week 34, 4 Weeks)

Enduring Understanding(s)/ Generalization(s)

1. The knowledge of the formulas for the volumes of cones, cylinders and spheres can be used to solve real-world and mathematical problems.

Essential Question(s)

- 1. How can the volume of 3-D objects be used to solve real world problems?
- 2. Is the exact answer or the estimated answer more beneficial in the real world?
- 3. Why are formulas important in math and science?

Guiding Questions

Factual, Conceptual, Provocative

- 1. How are some 3-D figures related to circles?
- 2. How does multiplying the dimensions of a 3-D figure by a scale factor affect its volume?
- 3. How does the knowledge of a solid assist in finding the volume of a composite or portion of a solid?

Standard(s)

Content and CCSS

CCSS: Mathematics, CCSS: Grade 8, Geometry 8.G.C. Solve real-world and mathematical problems involving volume of cylinders, cones, and spheres.

8.G.C.9. Know the formulas for the volumes of cones, cylinders, and spheres and use them to solve real-world and mathematical problems.

Objective(s)

Bloom/ Anderson Taxonomy / DOK Language

- Know the formulas for the volumes of cones. cylinders, and spheres - 2 8.G.9
- Apply the formulas for volumes of cones, cylinders, and spheres to solve real-world and mathematical problems. - 3
- Solve volume problems in context. 3

Content/Topics

Critical content that students must KNOW

- 1. Identify 3-D figures from their attributes
- 2. Use the formula for the volume of the 3-D figure (cones, cylinders, and spheres)

Skills

Transferable skills that students must be able to DO

- 2. Work independently and collaboratively to solve problems and accomplish goals.
- 5. Effectively apply the analysis, syntheses, and evaluative processes that enable productive problem solving.

Core Learning Activities

- Web Quest
- TI-73 calculators
- Versatiles:

Resources

Professional & Student

Professional:

Text: Prentice Hall Math Course 3 Ancillaries provided by publisher Math Department staff generated materials Math Department reference books Internet resources

Students: access to computers/internet

www.phschool.com www.drmath.com www.purplemath.com www.kahnacademy.org

Illuminations

National Council of Virtual Manipulative

Text: Prentice Hall Math Course 3
access to TI-73 calculator
Versatiles

Assessments (Titles)

Packing Predicament
Summative: Group Project

Students will complete a performance to pack the trunk of a car for a vacation using various volume formulas.

Unit Test

Summative: Written Test

Quarter Test

Summative: Standardized Test

Graduation Standards

Information Literacy
Problem Solving
Spoken Communication
Written Performance

Interdisciplinary Connections

- Reason abstractly and quantitatively
- 2. Use appropriate tools strategically
- 3. Attend to precision
- 4. Look for and express regularity in repeated reasoning.
- 5. Use real-world digital and other research tools to access, evaluate and effectively apply information appropriate for authentic tasks
- 6. Analyze, evaluate and use information responsibly to create a solution and/or a product
- 7. Evaluate both the process and the product

<< Previous Year

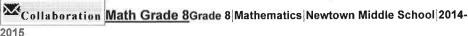
Last Updated: Tuesday, November 11, 2014, 1:21PM

Atlas Version 8.0.4 © Rubicon International 2014. All rights reserved





Systems of Linear Relationships





Wednesday, November 12, 2014, 3:09PM

Unit: Systems of Linear Relationships (Week 29, 5 Weeks)



Enduring Understanding(s)/ Generalization(s)

1. Systems of equations are a valuable tool used in mathematical modeling of the world around us

Essential Question(s)

- 1. What is the meaning of the solution to systems of linear relationship?
- 2. Where can you apply systems?
- 3. Why is comparing functions useful?

Guiding Questions

Factual, Conceptual, Provocative

- 1. What does the solution to a pair of simultaneous equations represent?
- 2. How can you find the solution to a pair of simultaneous equations?
- 3. Which method is most efficient in solving a system?
- 4. How can you compare functions of dissimilar forms?
- 5. What does the solution to a simultaneous application problem represent?
- 6. What Real world situations can be solved using simultaneous equations?

Standard(s)

Content and CCSS

CCSS: Mathematics, CCSS: Grade 8, Expressions & Equations

8.EE.C. Analyze and solve linear equations and pairs of simultaneous linear equations.

- 8.EE.C.8. Analyze and solve pairs of simultaneous linear equations.
- 8.EE.C.8a. Understand that solutions to a system of two linear equations in two variables correspond to points of intersection of their graphs, because points of intersection satisfy both equations simultaneously.
- 8.EE.C.8b. Solve systems of two linear equations in two variables algebraically, and estimate solutions by graphing the equations. Solve simple cases by inspection. For example, 3x + 2y = 5 and 3x + 2y = 6have no solution because 3x + 2y cannot simultaneously be 5 and 6.

CCSS: Mathematics, CCSS: Grade 8, Functions 8.F.A. Define, evaluate, and compare functions.

8.F.A.2. Compare properties of two functions each represented in a different way (algebraically, graphically, numerically in tables, or by verbal descriptions). For example, given a linear function represented by a table of values and a linear

Objective(s)

Bloom/ Anderson Taxonomy / DOK Language

- UNDERSTAND (Solutions) 3
- SOLVE (systems of equations) 3
- ESTIMATE (solutions) 3
- GRAPH (equations) 3
- SOLVE (Real-world problems leading to two linear equations in two variables) - 3
- COMPARE (functions represented differently) 3

function represented by an algebraic expression, determine which function has the greater rate of change.

Content/Topics

Critical content that students must KNOW

- 1. Solve pairs of simultaneous equations
- 2. Graphically (estimate solution if necessary)
- 3. Using substitution
- 4. Using elimination
- 5. Using technology
- 6. Real World applications
- Compare properties of 2 functions represented by dissimilar forms

Skills

Transferable skills that students must be able to DO

- 2. Work independently and collaboratively to solve problems and accomplish goals.
- 5. Effectively apply the analysis, syntheses, and evaluative processes that enable productive problem solving.

Core Learning Activities

TI-73 calculators

VersaTiles: Algebra 1 & Functions, Algebra 1 & Linear Functions

Initiation for Performance Assessment will be a collaboration piece for "Cell phone data Plans"

Resources

Professional & Student

Professional:

Text: Prentice Hall Math Course 3
Ancillaries provided by publisher

Math Department staff generated materials

Math Department reference books

Internet resources

Students:

access to computers/internet

www.phschool.com www.drmath.com

www.purplemath.com www.kahnacademy.org

Text: Prentice Hall Math Course 3

Access to TI-73 calculator

VersaTiles

Assessments (Titles)

Unit Test

Summative: Written Test

Quarter Test

Summative: Standardized Test

Battle Ship Performance Task Summative: Personal Project

Students calculate the location of pirate raids as they sail from London to New York across the Atlantic

Carnival Planning Project Summative: Group Project

Students use their knowledge of systems of equations to design and decide on pricing for a carnival

Graduation Standards

Information Literacy
Problem Solving
Spoken Communication
Written Performance

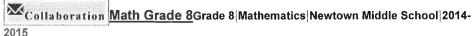
Interdisciplinary Connections

- Reason abstractly and quantitatively
- 2. Use appropriate tools strategically
- 3. Attend to precision
- 4. Look for and express regularity in repeated reasoning.
- Use real-world digital and other research tools to access, evaluate and effectively apply information appropriate for authentic tasks
- Analyze, evaluate and use information responsibly to create a solution and/or a product
- 7. Evaluate both the process and the product

<< Previous Year



Statistics and Probability





Wednesday, November 12, 2014, 3:10PM

Unit: Statistics and Probability (Week 38, 3 Weeks)

Enduring Understanding(s)/ Generalization(s)

- 1. The way that data is collected, organized and displayed influences interpretation.
- 2. Patterns and relationships can be represented numerically, graphically, symbolically, and verbally.
- 3. Patterns provide insights into potential relationships.
- 4. The probability of an event's occurrence can be predicted with varying degrees of confidence.

Essential Question(s)

- 1. Why is data collected and analyzed?
- 2. How do people use data to influence others?
- 3. How can predictions be made based on data?
- 4. What is a pattern?
- 5. How do I describe a pattern?
- 6. How do I express a pattern to show a relationship?
- 7. How can patterns be used to make predictions?

Guiding Questions

Factual, Conceptual, Provocative

1. How are patterns used when comparing two quantities?

Standard(s)

Content and CCSS

CCSS: Mathematics, CCSS: Grade 8, Statistics & **Probability**

8.SP.A. Investigate patterns of association in bivariate data.

- 8.SP.A.1. Construct and interpret scatter plots for bivariate measurement data to investigate patterns of association between two quantities. Describe patterns such as clustering, outliers, positive or negative association, linear association, and nonlinear association.
- 8.SP.A.2. Know that straight lines are widely used to model relationships between two quantitative variables. For scatter plots that suggest a linear association, informally fit a straight line, and informally assess the model fit by judging the closeness of the data points to the line.
- 8.SP.A.3. Use the equation of a linear model to solve problems in the context of bivariate measurement data, interpreting the slope and intercept.
- 8.SP.A.4. Understand that patterns of association can also be seen in bivariate categorical data by displaying frequencies and relative frequencies in a two-way table. Construct and interpret a two-way table summarizing data on two categorical variables collected from the same subjects. Use relative frequencies calculated for rows or columns to describe possible association between the two

Objective(s)

Bloom/ Anderson Taxonomy / DOK Language

- CONSTUCT scatter plots for bivariate measurement data - 3
- INTERPRET scatter plots for bivariate measurement data - 2
- INVESTIGATE patterns 4
- DESCRIBE patterns 1,2
- USE equation of a linear model 4
- SOLVE in context 4
- INTERPRET slope and intercept 2
- UNDERSTAND patterns of association in data 3
- DISPLAY frequencies and relative frequencies 2
- DESCRIBE association between variables 3
- DRAW line of best fit 3

variables.

Content/Topics

Critical content that students must KNOW

- Construct Scatter Plots for bivariate measurement
- 2. Interpret scatter plots for bivariate measurement data to investigate patterns of association between two quantities
- 3. Describe Patterns
 - 1. Clustering
 - 2. Outliers
 - 3. Positive or negative correlation
 - 4. Linear
 - 5. Non-linear
- 4. Understand that patterns can be seen by displaying frequencies and relative frequencies in a two-way table
- 5. Construct and interpret two-way table summarizing data on two categorical variables collected from the same subjects.
- 6. Use relative frequencies calculated for rows or columns to describe possible association between the two variables.
- 7. Use the equations of a linear model to solve problems in context of bivariate measurement data, interpreting the slope and intercept.
- 8. Know that a straight line is widely used to model relationships between two quantitative variables.
- 9. Use Line of Best Fit to assess the model fit by judging the closeness of the data points to the line.

Skills

Transferable skills that students must be able to DO

- 2. Work independently and collaboratively to solve problems and accomplish goals.
- 5. Effectively apply the analysis, syntheses, and evaluative processes that enable productive problem solving.

Core Learning Activities

- Web Quest
- TI-73 calculators
- Versatiles:

Resources

Professional & Student

Professional:

Text: Prentice Hall Math Course 3
Ancillaries provided by publisher
Math Department staff generated materials
Math Department reference books
Internet resources

Students: access to computers/internet www.phschool.com

www.drmath.com www.purplemath.com www.kahnacademy.org

Illuminations

National Council of Virtual Manipulative

Text: Prentice Hall Math Course 3
access to TI-73 calculator
Versatiles

Assessments (Titles)

Quarter Test

Summative: Standardized Test

Unit test

Summative: Written Test

Wheel of Fortune Letter Frequenbce

Summative: Personal Project

Could I be a Forensic Scientist?
Summative: Lab Assignment
Performance task to look at lines of

best fit

Graduation Standards

Information Literacy
Problem Solving
Spoken Communication
Written Performance

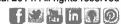
Interdisciplinary Connections

- Reason abstractly and quantitatively
- 2. Use appropriate tools strategically
- 3. Attend to precision
- 4. Look for and express regularity in repeated reasoning.
- Use real-world digital and other research tools to access, evaluate and effectively apply information appropriate for authentic tasks
- 6. Analyze, evaluate and use information responsibly to create a solution and/or a product
- 7. Evaluate both the process and the product

<< Previous Year

Last Updated: Tuesday, November 11, 2014, 1:47PM

Atlas Version 8.0.4 © Rubicon International 2014. All rights reserved



Superintendent's Proposed Operating Budget Plan

2015 - 2016

Newtown
Public Schools



Proposed Budget 2015-2016

BOARD OF EDUCATION

Keith Alexander ~ Chair Laura Roche ~ Vice-Chair Kathy Hamilton ~ Secretary

David Freedman

Michelle Ku 🍛

Debbie Leidlein

🤰 🛮 John Vouros

CENTRAL OFFICE

Dr. Joseph V. Erardi, Jr. ~ Superintendent of Schools Dr. Linda Gejda ~ Assistant Superintendent of Schools

Ron Bienkowski Director of Business Julie G. Haggard, M.S. Ed. Director of Pupil Services

Gino Faiella

Director of Facilities

Carmella Amodeo
Director of Technology

Michelle Hiscavich Director of Music Dr. David Abbey (.6 FTE)
Director of Human Resources

Mark Pompano
Director of Security

Judy Blanchard
Director/Department of Education Grant
K-12 Health Education Coordinator





Newtown High School

Newtown Middle School

Thomas Einhorn
Principal
Jim Ross
Assistant Principal

Dr. Lorrie Rodrigue Principal

Assistant Principals
Kathy Boettner
Jaime Rivera
David Roach

Athletic Director Greg Simon

Reed Intermediate School

Anne Uberti
Principal

Jill Bontatibus Beaudry
Assistant Principal

Hawley Elem School

Christopher Moretti

Principal

Keri Snowden

Lead Teacher

Middle Gate Elem School

Christopher Geissler
Principal
Peggy Kennedy
Lead Teacher

Sandy Hook Elem School

Dr. Kathy Gombos
Principal
Tim Napalitano
Assistant Principal
Brian Kirmil (.4 FTE)
Assistant Principal

Head O'Meadow Elem School

Barbara Gasparine
Principal
Carol Danenberg
Lead Teacher





Budget Reductions



From Budget Builder --- Superintendent --- Board of Education

Administrators'	
Initial Budget	
Request	

\$74,971,589

5.08%

Superintendent's Total Budget Reduction

(\$2,572,403)

(3.61%)

Superintendent's Budget Request to the BOE

\$72,399,186

1.48%



Superintendent's Budget 2015-2016



Description

15-16 Proposed

SALARIES	\$ 45,107,597
EMPLOYEE BENEFITS	\$ 11,292,169
PURCHASED PROFESSIONAL SERMICES	\$ 788,173
PURCHASED PROPERTY SERMICES	\$ 2,137,580
OTHER PURCHASED SERVICES	\$ 7,685,662
SUPPLIES	\$ 4,498,556
PROPERTY - EQUIPMENT	\$ 819,493
OTHEROBJECTS	\$ 69,956
TOTAL OPERATING BUDGET	\$ 72,399,186

CPERATING BUDGET INCREASE

1.48 %




Budget Increase Breakdown



Budget increase requested is 1.48%

THE BREAKDOWN

Regular Education	0.52%	\$369,745
Special Education & Pupil Personnel	0.61%	\$436,457
Others	0.35%	\$247,680



Framework for the 2015–2016 Superintendent's Proposal



Appropriately supporting CCSS and State directives

1



Requested New Staff

2



Property & Equipment

3



Other Purchased Services



Budget Reductions



<u>From Budget Builder — Superintendent — Board of Education</u>

Administrators' Proposed New Staffing Request

\$716,435

Reductions

\$414,240

Superintendent Supporting New Staffing Requests

\$302,195



Reguested New Staff

1

REQUESTED NEWSTAFF	FTE	AMOUNT
ADMINISTRATION:		
Supervisor to Replace Chair Sp.Ed. Supervisor to replace (1.0 FTE) NHS I	Dept. Chair	\$21,770
CERTIFIED STAFFING:		
Teacher - Gifted (Elementary School) Teachers - Unified Theater (0.20 NHS), World Language (0.50 Elem School) Special Education Supervisor (ESY) Academic Officer (NHS) Stipends for NICE Program Expansion (K-12) NHS Guidance - Previously funded by SERV Grant Athletic Coaches - Track, Gymnastics, Girls' Golf	1.0 .70 .40 1.0	\$56,594 \$39,616 \$18,501 \$22,638 \$10,000 \$55,322 \$14,370
NON-CERTIFIED STAFF:		
Differential (K-12) Custodial Supervisor (replacing 1.0 FTE custodian Security Guard-Previously funded by SERV Grant* Clerk	1.0 .16	\$37,840 \$21,123 \$ 4,421

^{*} Present SERV funded (4 FTE), 2015-16 funded 3 FTE (reallocation of Guidance funds)

Proposed 2015-2016 Staffing

2015-2016 Proposed Net Additions to Staff		
Certified Additions	3.10	\$238,811
Non-Certified Additions	1.16	\$ 63,384
Total Additions to Cert. & Non-Cert Position	4.26	\$302,195

Proposed 2015-2016 Staffing

2015-2016 Proposed Net Reductions to Staff

2015 2010 1 Toposed 14et Meddeth		Otali
Certified Reductions - 2 elementary teaching positions (1 classroom, 1 Art) - 4 positions at the Intermediate School-Art, Music, PE, Classroom (2) - 1.3 teachers at Middle School -Art, Music, PE - 1 Speech & Language Pathologist	-8.30	(\$473,092)
Non-Certified Reductions Paraeducators	-9.13	(\$160,492)
Total Reductions in Cert. & Non-Cert. Positions	-17.43	(\$633,584)
Net Total - Additions/Reduction - Certified	-5.20	(\$234,281)
Net Total - Additions/Reduction-Non-Cert.	-7.97	(\$ 97,108)
Total BOE Changes in Staff	-13.17	(\$331,389)

Property & Equipment

Increase Funding for Property & Equipment

2014-2015 \$534,735

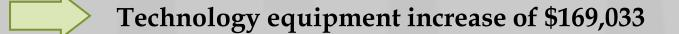
Note: Increase was \$18,987

2015-2016 \$819,493

Note: Increase is \$284,758

Reguested Property & Equipment

This increase is \$284,758 which represents 0.40% of the total budget increase.









Musical instruments, an additional \$11,410



\$284,758



Other Purchased Services

This increase is \$482,415 or a 0.68% increase to the total budget. The four larger areas of increase are:

- Out of District Tuition increased by \$211,687
- Transportation Services \$205,589 is required for transportation. Of this, \$76,128 is for the basic contract.
- Contracted Services increased by \$34,903
- All other services, insurance, communication, student and staff travel increased by \$30,236 collectively.

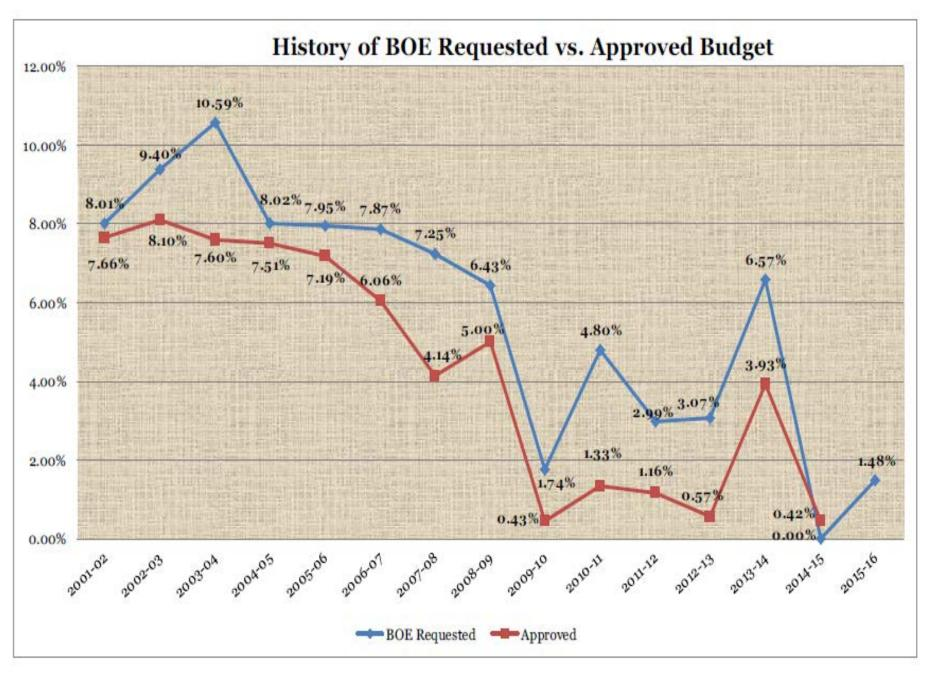
\$482,415



Costs Driving the 2015-2016 Budget



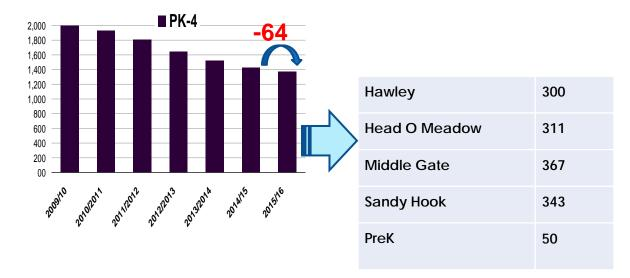
	Cost Increase	% of Budget Increase
Total Personnel Costs	\$107,970	0.15%
Other Purchased Services	\$482,415	0.68%
Property & Equipment	\$284,758	0.40%
Employee Benefits	\$140,825	0.20%

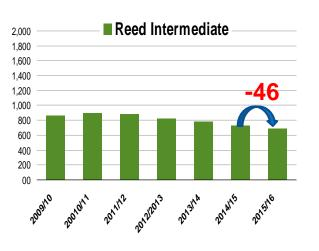


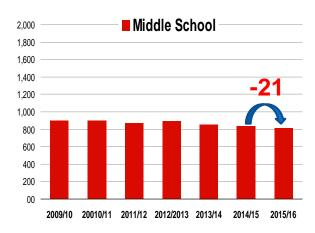
Enrollment Overview

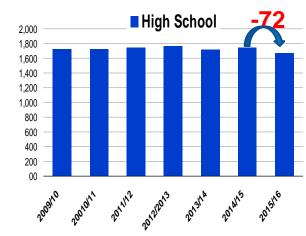
District Enrollment 2014/15 total: **4,738** 2015/16 projected: **4,543**

-195









Care MORE THAN OTHERS THINK IS WISE.

Expect

MORE THAN OTHERS THINK IS POSSIBLE.